Speed Summary Report

Site: 5403 Brooke Farm Dr, NB



Generated by Christopher Irwin from City of Dunwoody (GA) on Jun 17, 2020 at 6:40:42 AM



Time of Day: 0:00 to 23:59 Dates: 6/10/2020 to 6/16/2020

Overall Summary

Total Days of Data: 7 Speed Limit: 25 Average Speed: 23.34 50th Percentile Speed: 23.42 85th Percentile Speed: 26.68 Pace Speed Range: 19.0-29.0 Minimum Speed: 5.0

Maximum Speed: 37.0 Display Status: Speed Display Average Volume per Day: 675.3 Total Volume: 4727.0



Generated by Christopher Irwin from City of Dunwoody (GA) on Jun 17, 2020 at 6:50:55 AM



Time View: By Day of Week (Avg Volumes) Speed Bins: Size 5, Range 1 to 100 Site: 5403 Brooke Farm Dr, NB

Day of Week	Spd Lim	1 to 5	6 to 10	11 to 15	16 to 20	21 to 25	26 to 30	31 to 35	36 to 40	41 to 45	46 to 50	51 to 55	56 to 60	61 to 65	66 to 70	71 to 75	76 to 80	81 to 85	86 to 90	91 to 95	96 to 100	Avg Spd	Avg #
Sun	25	7	30	44	75	210	134	20	0	0	0	0	0	0	0	0	0	0	0	0	0	23.1	520
Mon	25	2	29	24	107	270	189	17	0	0	0	0	0	0	0	0	0	0	0	0	0	23.2	638
Tue	25	1	47	38	114	294	205	16	0	0	0	0	0	0	0	0	0	0	0	0	0	23.4	715
Wed	25	12	35	27	114	315	159	16	0	0	0	0	0	0	0	0	0	0	0	0	0	22.4	678
Thu	25	2	25	55	117	346	229	21	1	0	0	0	0	0	0	0	0	0	0	0	0	23.2	796
Fri	25	3	19	35	106	338	195	15	2	0	0	0	0	0	0	0	0	0	0	0	0	23.2	713
Sat	25	5	35	40	91	295	185	13	3	0	0	0	0	0	0	0	0	0	0	0	0	23.0	667
Avg #		5	31	38	103	295	185	17	1	0	0	0	0	0	0	0	0	0	0	0	0	23.1	675

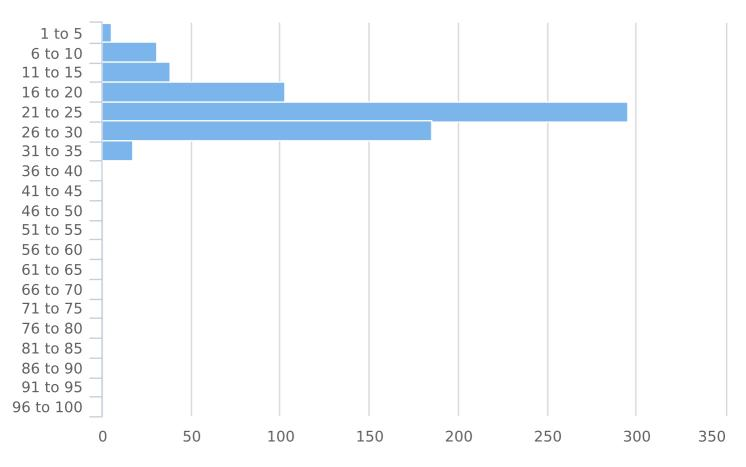


Generated by Christopher Irwin from City of Dunwoody (GA) on Jun 17, 2020 at 6:50:55 AM

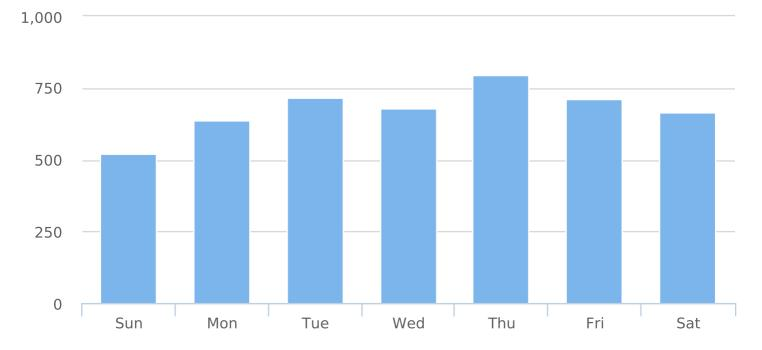
Time View: By Day of Week (Avg Volumes) Speed Bins: Size 5, Range 1 to 100 Site: 5403 Brooke Farm Dr, NB

Time of Day: 0:00 to 23:59 Dates: 6/10/2020 to 6/16/2020

Average Vehicles by Speed Bin



Average Volume by Day of Week





Generated by Christopher Irwin from City of Dunwoody (GA) on Jun 17, 2020 at 6:50:55 AM



Time View: By Day of Week (Avg Volumes) Speed Bins: Size 5, Range 1 to 100 Site: 5403 Brooke Farm Dr, NB

Day of Week	Spd Lim	1 to 5	6 to 10	11 to 15	16 to 20	21 to 25	26 to 30	31 to 35	36 to 40	41 to 45	46 to 50	51 to 55	56 to 60	61 to 65	66 to 70	71 to 75	76 to 80	81 to 85	86 to 90	91 to 95	96 to 100	Avg Spd	Avg #
Sun	25	7	30	44	75	210	134	20	0	0	0	0	0	0	0	0	0	0	0	0	0	23.1	520
Mon	25	2	29	24	107	270	189	17	0	0	0	0	0	0	0	0	0	0	0	0	0	23.2	638
Tue	25	1	47	38	114	294	205	16	0	0	0	0	0	0	0	0	0	0	0	0	0	23.4	715
Wed	25	12	35	27	114	315	159	16	0	0	0	0	0	0	0	0	0	0	0	0	0	22.4	678
Thu	25	2	25	55	117	346	229	21	1	0	0	0	0	0	0	0	0	0	0	0	0	23.2	796
Fri	25	3	19	35	106	338	195	15	2	0	0	0	0	0	0	0	0	0	0	0	0	23.2	713
Sat	25	5	35	40	91	295	185	13	3	0	0	0	0	0	0	0	0	0	0	0	0	23.0	667
Avg #		5	31	38	103	295	185	17	1	0	0	0	0	0	0	0	0	0	0	0	0	23.1	675




Generated by Christopher Irwin from City of Dunwoody (GA) on Jun 17, 2020 at 6:50:55 AM


Time View: By Day of Week (Avg Volumes) Speed Bins: Size 5, Range 1 to 100 Site: 5403 Brooke Farm Dr, NB

Time of Day: 0:00 to 23:59 Dates: 6/10/2020 to 6/16/2020

Average Vehicles by Speed Bin



Average Volume by Day of Week





Generated by Christopher Irwin from City of Dunwoody (GA) on Jun 17, 2020 at 6:44:59 AM



Time View: By Hour (Avg Volumes) Speed Bins: Size 5, Range 1 to 100 Site: 5403 Brooke Farm Dr, NB

				_	ales.	. 0/ 10	<i>"</i> 202	0.0	0/ 10/	2020													_
Hour	Spd Lim	1 to 5	6 to 10	11 to 15	16 to 20	21 to 25	26 to 30	31 to 35	36 to 40	41 to 45	46 to 50	51 to 55	56 to 60	61 to 65	66 to 70	71 to 75	76 to 80	81 to 85	86 to 90	91 to 95	96 to 100	Avg Spd	Avg #
0:00	25	0	0	0	1	1	1	0	0	0	0	0	0	0	0	0	0	0	0	0	0	21.8	3
1:00	25	0	0	0	0	0	1	0	0	0	0	0	0	0	0	0	0	0	0	0	0	26.0	1
2:00	25	0	0	0	0	0	1	0	0	0	0	0	0	0	0	0	0	0	0	0	0	26.0	1
3:00	25	0	0	0	0	1	1	0	0	0	0	0	0	0	0	0	0	0	0	0	0	26.0	2
4:00	25	0	0	0	0	0	0	0	0	0	0	0	0	0	0	0	0	0	0	0	0	0.0	0
5:00	25	0	0	0	0	1	1	0	0	0	0	0	0	0	0	0	0	0	0	0	0	24.3	2
6:00	25	0	0	0	1	6	4	0	0	0	0	0	0	0	0	0	0	0	0	0	0	24.7	12
7:00	25	0	11	13	6	12	8	1	0	0	0	0	0	0	0	0	0	0	0	0	0	18.6	51
8:00	25	0	1	2	6	16	10	1	0	0	0	0	0	0	0	0	0	0	0	0	0	23.0	37
9:00	25	1	2	1	7	25	12	2	0	0	0	0	0	0	0	0	0	0	0	0	0	22.4	49
10:00	25	0	3	2	11	21	13	1	0	0	0	0	0	0	0	0	0	0	0	0	0	22.3	52
11:00	25	0	2	2	9	26	14	1	0	0	0	0	0	0	0	0	0	0	0	0	0	23.0	54
12:00	25	0	2	2	8	30	15	2	0	0	0	0	0	0	0	0	0	0	0	0	0	23.3	59
13:00	25	1	3	3	12	23	17	1	0	0	0	0	0	0	0	0	0	0	0	0	0	22.1	59
14:00	25	0	2	2	7	21	18	1	0	0	0	0	0	0	0	0	0	0	0	0	0	23.7	52
15:00	25	0	0	2	6	20	15	1	0	0	0	0	0	0	0	0	0	0	0	0	0	23.7	43
16:00	25	0	1	2	7	19	13	1	0	0	0	0	0	0	0	0	0	0	0	0	0	23.4	44
17:00	25	1	3	2	6	19	14	2	0	0	0	0	0	0	0	0	0	0	0	0	0	22.7	
18:00	25	0	0	2	6	20	11	1	0	0	0	0	0	0	0	0	0	0	0	0	0	23.0	41
19:00	25	0	0	1	3	11	8	1	0	0	0	0	0	0	0	0	0	0	0	0	0	23.7	24
20:00	25	0	1	2	5	10	5	1	0	0	0	0	0	0	0	0	0	0	0	0	0	22.3	
21:00	25	0	1	0	2	8	1	0	0	0	0	0	0	0	0	0	0	0	0	0	0	22.3	
22:00	25	0	0	0	1	3	1	0	0	0	0	0	0	0	0	0	0	0	0	0	0	23.4	5
											0												
23:00	25	0	0	0	0	2	1	0	0	0	U	0	0	0	0	0	0	0	0	0	0	25.0	4
Avg #		0	1	2	4	12	8	1	0	0	0	0	0	0	0	0	0	0	0	0	0	22.4	28



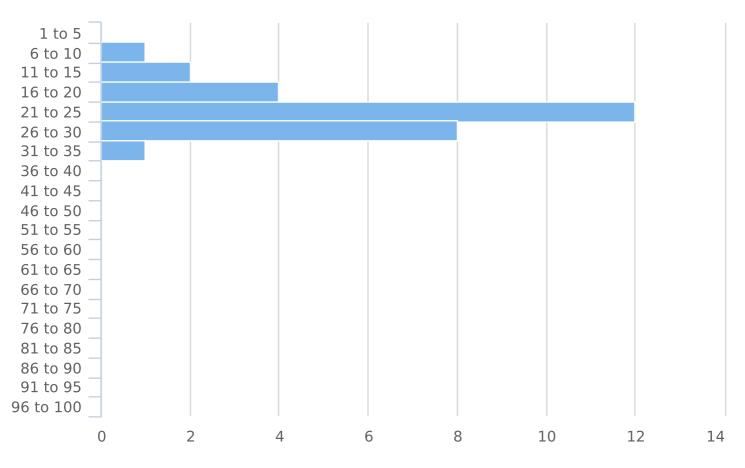


Generated by Christopher Irwin from City of Dunwoody (GA) on Jun 17, 2020 at 6:44:59 AM

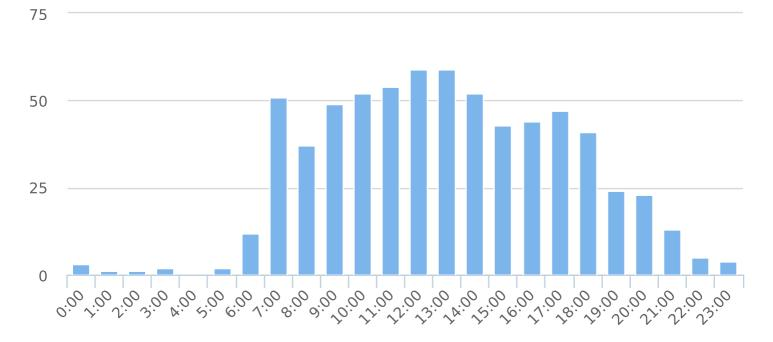
Time View: By Hour (Avg Volumes) Speed Bins: Size 5, Range 1 to 100 Site: 5403 Brooke Farm Dr, NB

Time of Day: 0:00 to 23:59 Dates: 6/10/2020 to 6/16/2020

Average Vehicles by Speed Bin



Average Volume by Hour





Generated by Christopher Irwin from City of Dunwoody (GA) on Jun 17, 2020 at 6:49:53 AM



Time View: By Hour (Total Volumes) Speed Bins: Size 5, Range 1 to 100 Site: 5403 Brooke Farm Dr, NB

				-	Juico	. 0/10	,, 202	0.0	0/10/	2020													
Hour	Spd Lim	1 to 5	6 to 10	11 to 15	16 to 20	21 to 25	26 to 30	31 to 35	36 to 40	41 to 45	46 to 50	51 to 55	56 to 60	61 to 65	66 to 70	71 to 75	76 to 80	81 to 85	86 to 90	91 to 95	96 to 100	Avg Spd	Total #
0:00	25	1	0	1	6	3	4	0	0	0	0	0	0	0	0	0	0	0	0	0	0	21.8	15
1:00	25	0	0	0	0	1	2	0	0	0	0	0	0	0	0	0	0	0	0	0	0	26.0	3
2:00	25	0	0	0	0	0	1	0	0	0	0	0	0	0	0	0	0	0	0	0	0	26.0	1
3:00	25	0	0	0	0	2	2	0	0	0	0	0	0	0	0	0	0	0	0	0	0	26.0	4
4:00	25	0	0	0	0	0	0	0	0	0	0	0	0	0	0	0	0	0	0	0	0	0.0	0
5:00	25	0	0	0	1	6	5	0	0	0	0	0	0	0	0	0	0	0	0	0	0	24.3	12
6:00	25	0	1	0	7	43	29	3	0	0	0	0	0	0	0	0	0	0	0	0	0	24.7	83
7:00	25	1	80	88	41	87	55	7	0	0	0	0	0	0	0	0	0	0	0	0	0	18.6	359
8:00	25	1	10	11	40	115	71	9	0	0	0	0	0	0	0	0	0	0	0	0	0	23.0	257
9:00	25	5	15	5	52	173	83	11	1	0	0	0	0	0	0	0	0	0	0	0	0	22.4	345
10:00	25	1	21	17	74	150	91	7	0	0	0	0	0	0	0	0	0	0	0	0	0	22.3	361
11:00	25	2	11	17	61	179	99	10	1	0	0	0	0	0	0	0	0	0	0	0	0	23.0	380
12:00	25	2	13	14	59	207	107	11	0	0	0	0	0	0	0	0	0	0	0	0	0	23.3	413
13:00	25	8	20	18	81	159	119	7	0	0	0	0	0	0	0	0	0	0	0	0	0	22.1	412
14:00	25	2	11	16	47	150	129	9	1	0	0	0	0	0	0	0	0	0	0	0	0	23.7	365
15:00	25	0	2	14	40	140	103	5	0	0	0	0	0	0	0	0	0	0	0	0	0	23.7	304
16:00	25	0	4	13	51	136	94	8	0	0	0	0	0	0	0	0	0	0	0	0	0	23.4	306
17:00	25	5	18	15	45	135	101	12	1	0	0	0	0	0	0	0	0	0	0	0	0	22.7	332
18:00	25	2	3	13	41	141	77	6	2	0	0	0	0	0	0	0	0	0	0	0	0	23.0	285
19:00	25	1	3	5	20	78	59	5	0	0	0	0	0	0	0	0	0	0	0	0	0	23.7	171
20:00	25	1	4	11	32	73	37	5	0	0	0	0	0	0	0	0	0	0	0	0	0	22.3	163
21:00	25	0	4	3	17	57	10	1	0	0	0	0	0	0	0	0	0	0	0	0	0	22.3	
22:00	25	0	0	1	6	20	10	0	0	0	0	0	0	0	0	0	0	0	0	0	0	23.4	
23:00	25	0	0	1	3	13	8	2	0	0	0	0	0	0	0	0	0	0	0	0	0	25.0	
23.00	23	U	U	1	5	13	U	2	U	U	U	U	U	U	U	U	U	U	U	U	U	25.0	21
Total #		32	220	263	724	2068	1296	118	6	0	0	0	0	0	0	0	0	0	0	0	0	22.4	4727





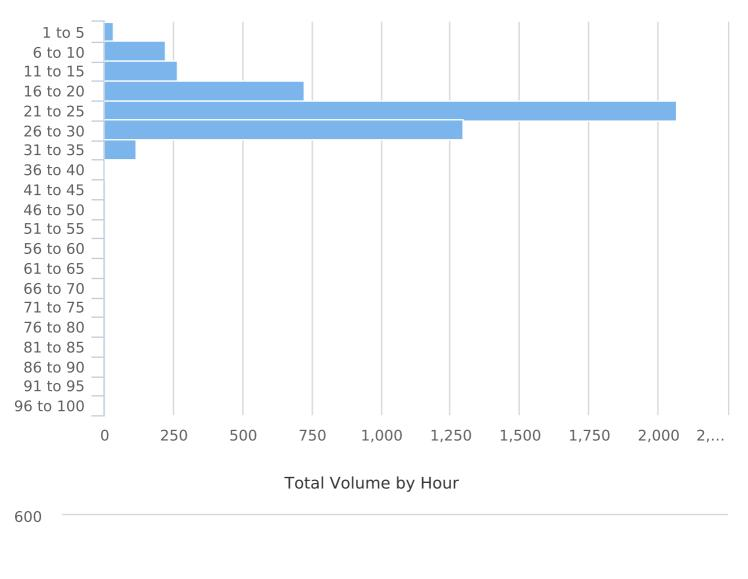
Generated by Christopher Irwin from City of Dunwoody (GA) on Jun 17, 2020 at 6:49:53 AM

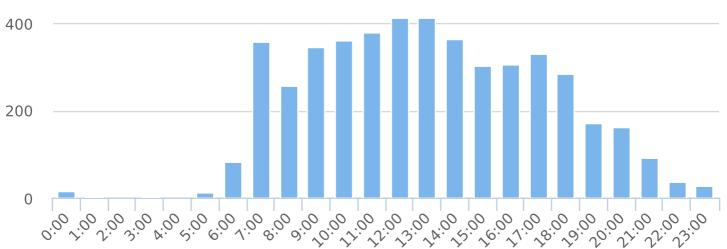
Time View: Py Hour (Total Val

Time View: By Hour (Total Volumes) Speed Bins: Size 5, Range 1 to 100 Site: 5403 Brooke Farm Dr, NB

Time of Day: 0:00 to 23:59 Dates: 6/10/2020 to 6/16/2020

Total Vehicles by Speed Bin







SOLUTIONS

Generated by Christopher Irwin from City of Dunwoody (GA) on Jun 17, 2020 at 6:57:59 AM



Time View: By Week (Total Volumes) Speed Bins: Size 5, Range 1 to 100 Site: 5403 Brooke Farm Dr, NB

Week	Spd Lim	1 to 5	6 to 10	11 to 15	16 to 20	21 to 25	26 to 30	31 to 35	36 to 40	41 to 45	46 to 50	51 to 55	56 to 60	61 to 65	66 to 70	71 to 75	76 to 80	81 to 85	86 to 90	91 to 95	96 to 100	Avg Spd	Total #
6/7/2020	25	22	114	157	428	1294	768	65	6	0	0	0	0	0	0	0	0	0	0	0	0	23.0	2854
6/14/2020	25	10	106	106	296	774	528	53	0	0	0	0	0	0	0	0	0	0	0	0	0	23.2	1873
Total #		32	220	263	724	2068	1296	118	6	0	0	0	0	0	0	0	0	0	0	0	0	23.1	4727



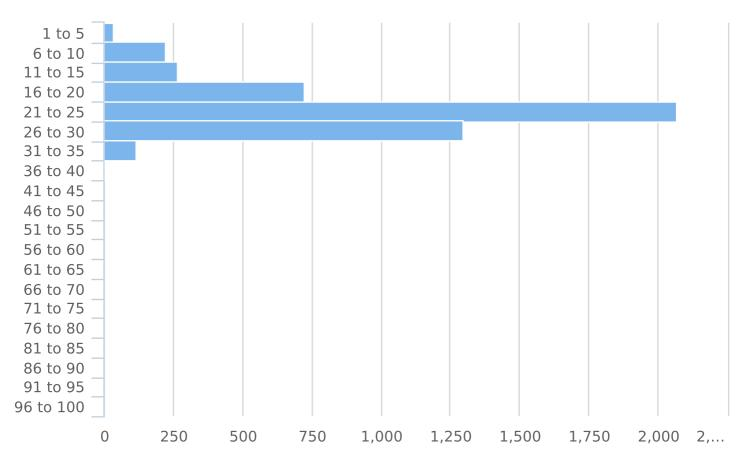


Generated by Christopher Irwin from City of Dunwoody (GA) on Jun 17, 2020 at 6:57:59 AM

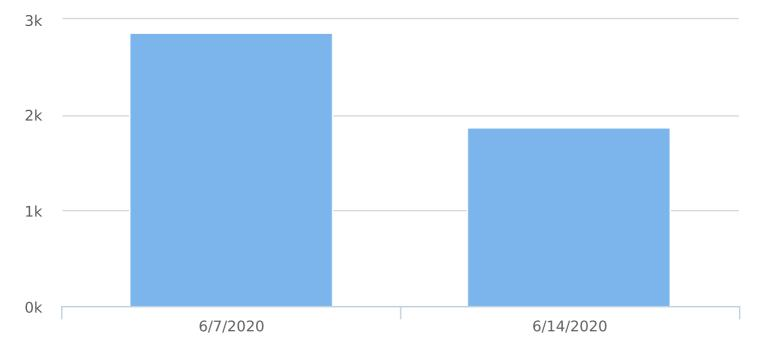
Time View: By Week (Total Volumes) Speed Bins: Size 5, Range 1 to 100 Site: 5403 Brooke Farm Dr, NB

Time of Day: 0:00 to 23:59 Dates: 6/10/2020 to 6/16/2020

Total Vehicles by Speed Bin



Total Volume by Week







Generated by Christopher Irwin from City of Dunwoody (GA) on Jun 17, 2020 at 7:0:11 AM

Time View: By Date (Total Volumes) Speed Bins: Size 5, Range 1 to 100 Site: 5403 Brooke Farm Dr, NB

Date	00: 00	01: 00	02: 00	03: 00	04: 00	05: 00	06: 00	07: 00	08: 00	09: 00	10: 00	11: 00	12: 00	13: 00	14: 00	15: 00	16: 00	17: 00	18: 00	19: 00	20: 00	21: 00	22: 00	23: 00	Total
6/10/20 20	0	0	0	0	0	2	13	25	39	47	49	64	57	77	55	36	55	46	41	24	24	11	8	5	678
6/11/20 20	2	1	0	0	0	4	14	81	41	61	63	56	65	71	58	53	50	50	49	26	22	20	7	2	796
6/12/20 20	3	0	1	0	0	1	12	29	38	60	48	60	67	66	57	44	39	53	40	32	33	16	5	9	713
6/13/20 20	5	1	0	2	0	0	8	54	25	52	46	43	54	50	49	48	43	44	65	27	21	20	6	4	667
6/14/20 20	2	1	0	2	0	1	3	64	29	23	28	43	38	52	47	29	40	42	25	21	19	3	6	2	520
6/15/20 20	3	0	0	0	0	1	15	34	40	55	46	54	69	51	48	48	44	39	28	22	26	8	3	4	638
6/16/20 20	0	0	0	0	0	3	18	72	45	47	81	60	63	45	51	46	35	58	37	19	18	14	2	1	715
Total #	15	3	1	4	0	12	83	359	257	345	361	380	413	412	365	304	306	332	285	171	163	92	37	27	4727



Time View: By Date (Total Volumes) Speed Bins: Size 5, Range 1 to 100

Site: 5403 Brooke Farm Dr, NB

Generated by Christopher Irwin from City of Dunwoody (GA) on Jun 17, 2020 at 7:0:11 AM

Time of Day: 0:00 to 23:59 Dates: 6/10/2020 to 6/16/2020

900 800 700 600 500 400 300 200 100 0 6/13/2020 6/14/2020 6/11/2020 6/12/2020 6/15/2020 6/10/2020 6/16/2020

Volume by Date



Generated by Christopher Irwin from City of Dunwoody (GA) on Jun 17, 2020 at 6:59:3 AM

Time View: By Day of Week (Avg Volumes) Speed Bins: Size 5, Range 1 to 100 Site: 5403 Brooke Farm Dr, NB

Day of Week		01: 00	02: 00	03: 00	04: 00	05: 00	06: 00	07: 00	08: 00	09: 00	10: 00	11: 00	12: 00	13: 00	14: 00	15: 00	16: 00	17: 00	18: 00	19: 00	20: 00	21: 00	22: 00	23: 00	Total
Sun	2	1	0	2	0	1	3	64	29	23	28	43	38	52	47	29	40	42	25	21	19	3	6	2	520
Mon	3	0	0	0	0	1	15	34	40	55	46	54	69	51	48	48	44	39	28	22	26	8	3	4	638
Tue	0	0	0	0	0	3	18	72	45	47	81	60	63	45	51	46	35	58	37	19	18	14	2	1	715
Wed	0	0	0	0	0	2	13	25	39	47	49	64	57	77	55	36	55	46	41	24	24	11	8	5	678
Thu	2	1	0	0	0	4	14	81	41	61	63	56	65	71	58	53	50	50	49	26	22	20	7	2	796
Fri	3	0	1	0	0	1	12	29	38	60	48	60	67	66	57	44	39	53	40	32	33	16	5	9	713
Sat	5	1	0	2	0	0	8	54	25	52	46	43	54	50	49	48	43	44	65	27	21	20	6	4	667
Avg #	2	0	0	1	0	2	12	51	37	49	52	54	59	59	52	43	44	47	41	24	23	13	5	4	675

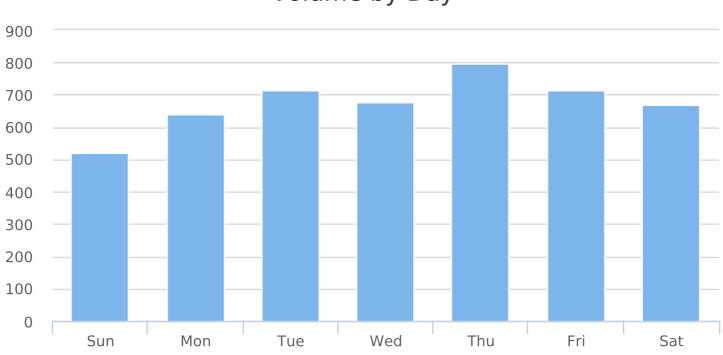


Generated by Christopher Irwin from City of Dunwoody (GA) on Jun 17, 2020 at 6:59:3 AM



Time View: By Day of Week (Avg Volumes) Speed Bins: Size 5, Range 1 to 100 Site: 5403 Brooke Farm Dr, NB

Time of Day: 0:00 to 23:59 Dates: 6/10/2020 to 6/16/2020



Volume by Day



SOLUTIONS



Generated by Christopher Irwin from City of Dunwoody (GA) on Jun 17, 2020 at 7:1:1 AM

Time View: By Week (Total Volumes) Speed Bins: Size 5, Range 1 to 100 Site: 5403 Brooke Farm Dr, NB

Week	00: 00	01: 00	02: 00	03: 00	04: 00	05: 00	06: 00	07: 00	08: 00	09: 00	10: 00	11: 00	12: 00	13: 00	14: 00	15: 00	16: 00	17: 00	18: 00	19: 00	20: 00	21: 00	22: 00		Total
6/7/202 0	10	2	1	2	0	7	47	189	143	220	206	223	243	264	219	181	187	193	195	109	100	67	26	20	2854
6/14/20 20	5	1	0	2	0	5	36	170	114	125	155	157	170	148	146	123	119	139	90	62	63	25	11	7	1873
Total #	15	3	1	4	0	12	83	359	257	345	361	380	413	412	365	304	306	332	285	171	163	92	37	27	4727

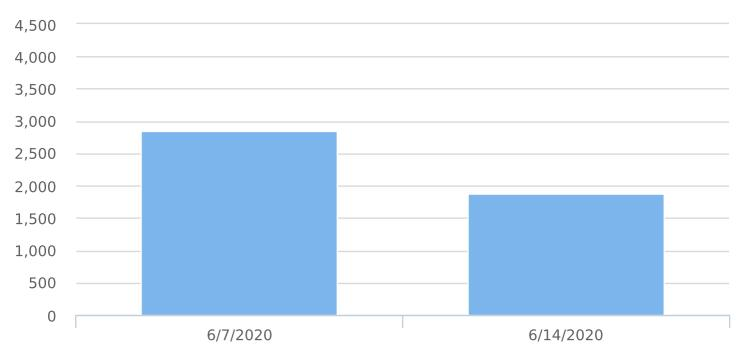


Generated by Christopher Irwin from City of Dunwoody (GA) on Jun 17, 2020 at 7:1:1 AM

Time View: By Week (Total Volumes) Speed Bins: Size 5, Range 1 to 100 Site: 5403 Brooke Farm Dr, NB

Time of Day: 0:00 to 23:59 Dates: 6/10/2020 to 6/16/2020

Volume by Week



ALL TRAFFIC

Volume By Speed Report

SOLUTIONS

Generated by Christopher Irwin from City of Dunwoody (GA) on Jun 17, 2020 at 6:56:37 AM



Time View: By Date (Total Volumes) Speed Bins: Size 5, Range 1 to 100 Site: 5403 Brooke Farm Dr, NB

Date	Spd Lim	1 to 5	6 to 10	11 to 15	16 to 20	21 to 25	26 to 30	31 to 35	36 to 40	41 to 45	46 to 50	51 to 55	56 to 60	61 to 65	66 to 70	71 to 75	76 to 80	81 to 85	86 to 90	91 to 95	96 to 100	Avg Spd	Total #
6/10/2020	25	12	35	27	114	315	159	16	0	0	0	0	0	0	0	0	0	0	0	0	0	22.4	678
6/11/2020	25	2	25	55	117	346	229	21	1	0	0	0	0	0	0	0	0	0	0	0	0	23.2	796
6/12/2020	25	3	19	35	106	338	195	15	2	0	0	0	0	0	0	0	0	0	0	0	0	23.2	713
6/13/2020	25	5	35	40	91	295	185	13	3	0	0	0	0	0	0	0	0	0	0	0	0	23.0	667
6/14/2020	25	7	30	44	75	210	134	20	0	0	0	0	0	0	0	0	0	0	0	0	0	23.1	520
6/15/2020	25	2	29	24	107	270	189	17	0	0	0	0	0	0	0	0	0	0	0	0	0	23.2	638
6/16/2020	25	1	47	38	114	294	205	16	0	0	0	0	0	0	0	0	0	0	0	0	0	23.4	715
Total #		32	220	263	724	2068	1296	118	6	0	0	0	0	0	0	0	0	0	0	0	0	23.1	4727



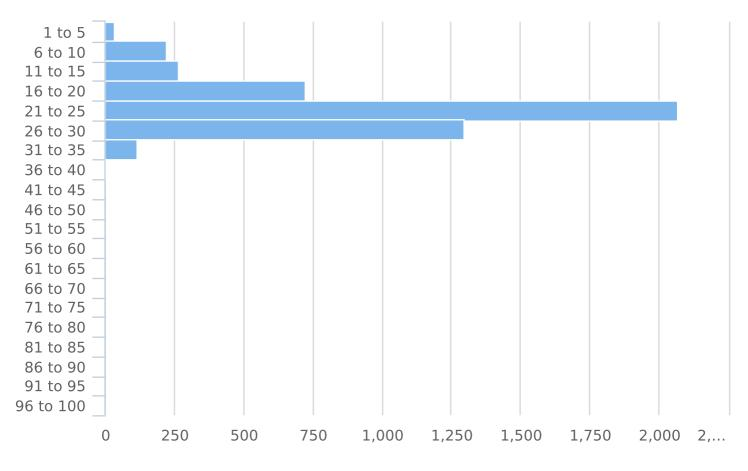


Generated by Christopher Irwin from City of Dunwoody (GA) on Jun 17, 2020 at 6:56:37 AM

Time View: By Date (Total Volumes) Speed Bins: Size 5, Range 1 to 100 Site: 5403 Brooke Farm Dr, NB

Time of Day: 0:00 to 23:59 Dates: 6/10/2020 to 6/16/2020

Total Vehicles by Speed Bin



Total Volume by Date

