

Speed Summary Report



Generated by Christopher Irwin from City of Dunwoody on Sep 25, 2019 at 6:35:17 AM

Time of Day: 0:00 to 23:59 Dates: 4/12/2019 to 4/18/2019 Site: Kings Down Cir at N Springs

DR, EB

Overall Summary

Total Days of Data: 7 Speed Limit: 25 Average Speed: 23.8

50th Percentile Speed: 24.17 85th Percentile Speed: 27.49 Pace Speed Range: 20.0-30.0 Minimum Speed: 5.0 Maximum Speed: 43.0

Display Status: Speed Display Average Volume per Day: 283.9

Total Volume: 1987.0





Generated by Christopher Irwin from City of Dunwoody on Sep 25, 2019 at 6:26:11 AM

Time View: By Hour (Total Volumes) Speed Bins: Size 5, Range 1 to 100 Site: Kings Down Cir at N Springs DR, EB

Hour	Spd Lim	1 to 5	6 to 10	11 to 15	16 to 20	21 to 25	26 to 30	31 to 35	36 to 40	41 to 45	46 to 50	51 to 55	56 to 60	61 to 65	66 to 70	71 to 75	76 to 80	81 to 85	86 to 90	91 to 95	96 to 100	Avg Spd	Total #
0:00	25	0	0	0	0	1	3	0	0	0	0	0	0	0	0	0	0	0	0	0	0	26.3	4
1:00	25	0	0	0	0	0	3	0	0	0	0	0	0	0	0	0	0	0	0	0	0	28.5	3
2:00	25	0	0	0	0	0	0	1	0	0	0	0	0	0	0	0	0	0	0	0	0	32.0	1
3:00	25	0	0	0	0	0	0	0	0	0	0	0	0	0	0	0	0	0	0	0	0	0.0	0
4:00	25	0	0	0	0	3	4	1	0	0	0	0	0	0	0	0	0	0	0	0	0	28.0	8
5:00	25	0	2	2	3	16	11	1	1	0	0	0	0	0	0	0	0	0	0	0	0	22.8	36
6:00	25	0	0	4	4	21	20	3	0	0	0	0	0	0	0	0	0	0	0	0	0	24.7	52
7:00	25	1	7	5	9	68	54	12	0	0	0	0	0	0	0	0	0	0	0	0	0	24.0	156
8:00	25	2	7	8	20	54	40	9	0	1	0	0	0	0	0	0	0	0	0	0	0	22.8	141
9:00	25	0	5	10	23	50	55	10	1	0	0	0	0	0	0	0	0	0	0	0	0	23.8	154
10:00	25	1	5	6	17	40	37	14	1	0	0	0	0	0	0	0	0	0	0	0	0	24.2	121
11:00	25	0	7	3	21	34	43	9	0	0	0	0	0	0	0	0	0	0	0	0	0	23.7	117
12:00	25	3	15	10	17	66	48	3	0	0	0	0	0	0	0	0	0	0	0	0	0	22.3	162
13:00	25	2	9	10	25	56	31	8	2	0	0	0	0	0	0	0	0	0	0	0	0	22.3	143
14:00	25	1	9	7	18	40	37	10	1	0	0	0	0	0	0	0	0	0	0	0	0	23.2	123
15:00	25	1	12	6	21	43	34	5	1	0	0	0	0	0	0	0	0	0	0	0	0	21.8	123
16:00	25	1	8	11	11	54	40	9	2	0	0	0	0	0	0	0	0	0	0	0	0	22.8	136
17:00	25	0	8	10	23	53	43	8	0	0	0	0	0	0	0	0	0	0	0	0	0	22.8	145
18:00	25	1	5	7	5	47	40	2	1	0	0	0	0	0	0	0	0	0	0	0	0	23.3	108
19:00	25	2	14	5	14	24	27	3	1	0	0	0	0	0	0	0	0	0	0	0	0	21.0	90
20:00	25	2	5	4	9	17	16	2	0	0	0	0	0	0	0	0	0	0	0	0	0	20.8	55
21:00	25	0	0	2	1	15	13	0	0	0	0	0	0	0	0	0	0	0	0	0	0	24.3	31
22:00	25	0	2	3	6	9	6	0	0	0	0	0	0	0	0	0	0	0	0	0	0	22.2	26
23:00	25	13	22	6	0	5	5	1	0	0	0	0	0	0	0	0	0	0	0	0	0	19.5	52
Total #		30	142	119	247	716	610	111	11	1	0	0	0	0	0	0	0	0	0	0	0	22.8	1987



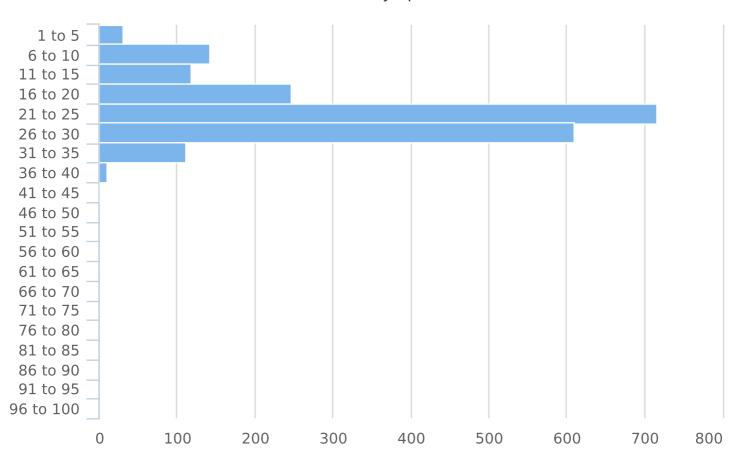


Generated by Christopher Irwin from City of Dunwoody on Sep 25, 2019 at 6:26:11 AM

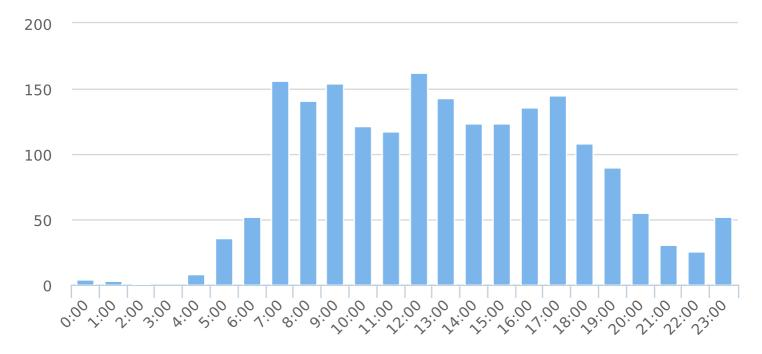
Time View: By Hour (Total Volumes)
Speed Bins: Size 5, Range 1 to 100
Site: Kings Down Cir at N Springs DR, EB

Time of Day: 0:00 to 23:59 Dates: 4/12/2019 to 4/18/2019

Total Vehicles by Speed Bin



Total Volume by Hour







Generated by Christopher Irwin from City of Dunwoody on Sep 25, 2019 at 6:28:55 AM

Time View: By Date (Total Volumes) Speed Bins: Size 5, Range 1 to 100 Site: Kings Down Cir at N Springs DR, EB

Time of Day: 0:00 to 23:59

Dates: 4/12/2019 to 4/18/2019

Date	Spd Lim	1 to 5	6 to 10	11 to 15	16 to 20	21 to 25	26 to 30	31 to 35	36 to 40	41 to 45	46 to 50	51 to 55	56 to 60	61 to 65	66 to 70	71 to 75	76 to 80	81 to 85	86 to 90	91 to 95	96 to 100	Avg Spd	Total #
4/12/2019	25	3	15	17	54	116	107	29	3	1	0	0	0	0	0	0	0	0	0	0	0	23.8	345
4/13/2019	25	4	17	19	36	106	101	12	2	0	0	0	0	0	0	0	0	0	0	0	0	23.2	297
4/14/2019	25	14	31	21	23	89	71	12	2	0	0	0	0	0	0	0	0	0	0	0	0	23.3	263
4/15/2019	25	4	25	15	44	126	99	18	2	0	0	0	0	0	0	0	0	0	0	0	0	23.1	333
4/16/2019	25	3	26	19	50	140	117	20	1	0	0	0	0	0	0	0	0	0	0	0	0	23.3	376
4/17/2019	25	2	28	27	38	128	107	19	1	0	0	0	0	0	0	0	0	0	0	0	0	22.7	350
4/18/2019	25	0	0	1	2	11	8	1	0	0	0	0	0	0	0	0	0	0	0	0	0	23.8	23
Total #		30	142	119	247	716	610	111	11	1	0	0	0	0	0	0	0	0	0	0	0	23.3	1987



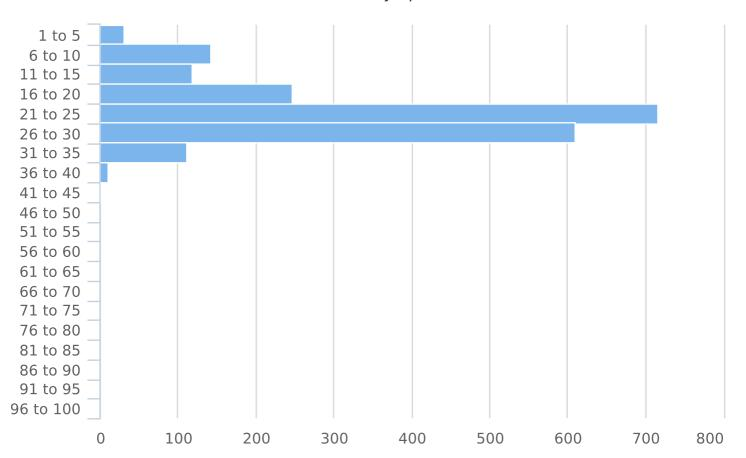


Generated by Christopher Irwin from City of Dunwoody on Sep 25, 2019 at 6:28:55 AM

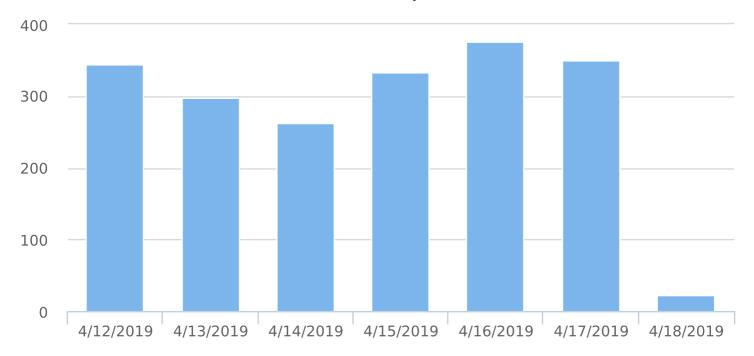
Time View: By Date (Total Volumes)
Speed Bins: Size 5, Range 1 to 100
Site: Kings Down Cir at N Springs DR, EB

Time of Day: 0:00 to 23:59 Dates: 4/12/2019 to 4/18/2019

Total Vehicles by Speed Bin



Total Volume by Date







Generated by Christopher Irwin from City of Dunwoody on Sep 25, 2019 at 6:25:8 AM

Time View: By Hour (Avg Volumes) Speed Bins: Size 5, Range 1 to 100 Site: Kings Down Cir at N Springs DR, EB

				_	aics.	,	<i>,</i> = 0 .	3 10.	., . 0,	_0.0													
Hour	Spd Lim	1 to 5	6 to 10	11 to 15	16 to 20	21 to 25	26 to 30	31 to 35	36 to 40	41 to 45	46 to 50	51 to 55	56 to 60	61 to 65	66 to 70	71 to 75	76 to 80	81 to 85	86 to 90	91 to 95	96 to 100	Avg Spd	Avg #
0:00	25	0	0	0	0	0	1	0	0	0	0	0	0	0	0	0	0	0	0	0	0	26.3	1
1:00	25	0	0	0	0	0	2	0	0	0	0	0	0	0	0	0	0	0	0	0	0	28.5	2
2:00	25	0	0	0	0	0	0	1	0	0	0	0	0	0	0	0	0	0	0	0	0	32.0	1
3:00	25	0	0	0	0	0	0	0	0	0	0	0	0	0	0	0	0	0	0	0	0	0.0	0
4:00	25	0	0	0	0	1	1	0	0	0	0	0	0	0	0	0	0	0	0	0	0	28.0	2
5:00	25	0	0	0	1	3	2	0	0	0	0	0	0	0	0	0	0	0	0	0	0	22.8	6
6:00	25	0	0	1	1	3	3	0	0	0	0	0	0	0	0	0	0	0	0	0	0	24.7	7
7:00	25	0	1	1	2	11	9	2	0	0	0	0	0	0	0	0	0	0	0	0	0	24.0	26
8:00	25	0	1	1	3	9	7	2	0	0	0	0	0	0	0	0	0	0	0	0	0	22.8	24
9:00	25	0	1	2	4	8	9	2	0	0	0	0	0	0	0	0	0	0	0	0	0	23.8	26
10:00	25	0	1	1	3	7	6	2	0	0	0	0	0	0	0	0	0	0	0	0	0	24.2	20
11:00	25	0	1	1	4	6	7	2	0	0	0	0	0	0	0	0	0	0	0	0	0	23.7	20
12:00	25	1	3	2	3	11	8	1	0	0	0	0	0	0	0	0	0	0	0	0	0	22.3	27
13:00	25	0	2	2	4	9	5	1	0	0	0	0	0	0	0	0	0	0	0	0	0	22.3	24
14:00	25	0	2	1	3	7	6	2	0	0	0	0	0	0	0	0	0	0	0	0	0	23.2	
15:00	25	0	2	1	4	7	6	1	0	0	0	0	0	0	0	0	0	0	0	0	0	21.8	21
16:00	25	0	1	2	2	9	7	2	0	0	0	0	0	0	0	0	0	0	0	0	0	22.8	23
17:00	25	0	1	2	4	9	7	1	0	0	0	0	0	0	0	0	0	0	0	0	0	22.8	24
18:00	25	0	1	1	1	8	7	0	0	0	0	0	0	0	0	0	0	0	0	0	0	23.3	18
19:00	25	0	2	1	2	4	5	1	0	0	0	0	0	0	0	0	0	0	0	0	0	21.0	15
20:00	25	0	1	1	2	3	3	0	0	0	0	0	0	0	0	0	0	0	0	0	0	20.8	9
21:00	25	0	0	0	0	3	2	0	0	0	0	0	0	0	0	0	0	0	0	0	0	24.3	5
22:00	25	0	0	1	1	2	1	0	0	0	0	0	0	0	0	0	0	0	0	0	0	22.2	4
23:00	25	3	6	2	0	1	1	0	0	0	0	0	0	0	0	0	0	0	0	0	0	19.5	13
Avg#		0	1	1	2	5	4	1	0	0	0	0	0	0	0	0	0	0	0	0	0	22.8	14



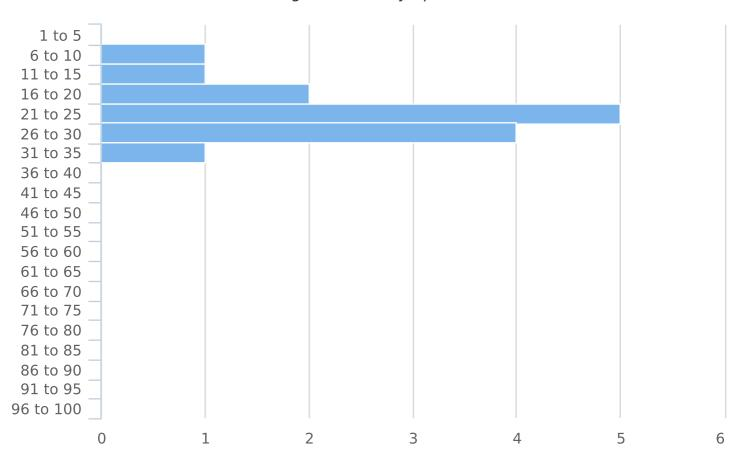


Generated by Christopher Irwin from City of Dunwoody on Sep 25, 2019 at 6:25:8 AM

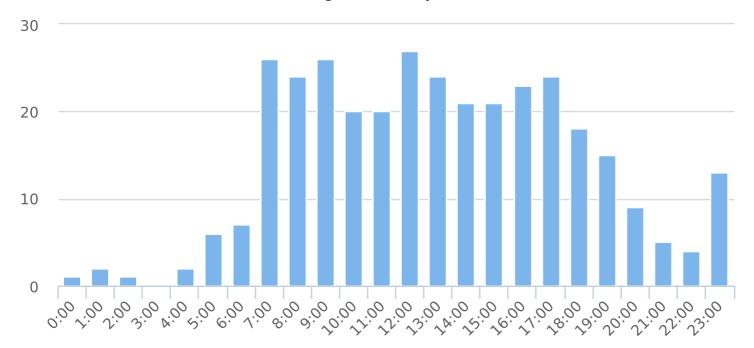
Time View: By Hour (Avg Volumes) Speed Bins: Size 5, Range 1 to 100 Site: Kings Down Cir at N Springs DR, EB

Time of Day: 0:00 to 23:59 Dates: 4/12/2019 to 4/18/2019

Average Vehicles by Speed Bin



Average Volume by Hour







Generated by Christopher Irwin from City of Dunwoody on Sep 25, 2019 at 6:27:50 AM

Time View: By Day of Week (Avg Volumes)
Speed Bins: Size 5, Range 1 to 100
Site: Kings Down Cir at N Springs DR, EB

Day of Week	Spd Lim	1 to 5	6 to 10	11 to 15	16 to 20	21 to 25	26 to 30	31 to 35	36 to 40	41 to 45	46 to 50	51 to 55	56 to 60	61 to 65	66 to 70	71 to 75	76 to 80	81 to 85	86 to 90	91 to 95	96 to 100	Avg Spd	Avg #
Sun	25	14	31	21	23	89	71	12	2	0	0	0	0	0	0	0	0	0	0	0	0	23.3	263
Mon	25	4	25	15	44	126	99	18	2	0	0	0	0	0	0	0	0	0	0	0	0	23.1	333
Tue	25	3	26	19	50	140	117	20	1	0	0	0	0	0	0	0	0	0	0	0	0	23.3	376
Wed	25	2	28	27	38	128	107	19	1	0	0	0	0	0	0	0	0	0	0	0	0	22.7	350
Thu	25	0	0	1	2	11	8	1	0	0	0	0	0	0	0	0	0	0	0	0	0	23.8	23
Fri	25	3	15	17	54	116	107	29	3	1	0	0	0	0	0	0	0	0	0	0	0	23.8	345
Sat	25	4	17	19	36	106	101	12	2	0	0	0	0	0	0	0	0	0	0	0	0	23.2	297
Avg#		4	20	17	35	102	87	16	2	0	0	0	0	0	0	0	0	0	0	0	0	23.3	284



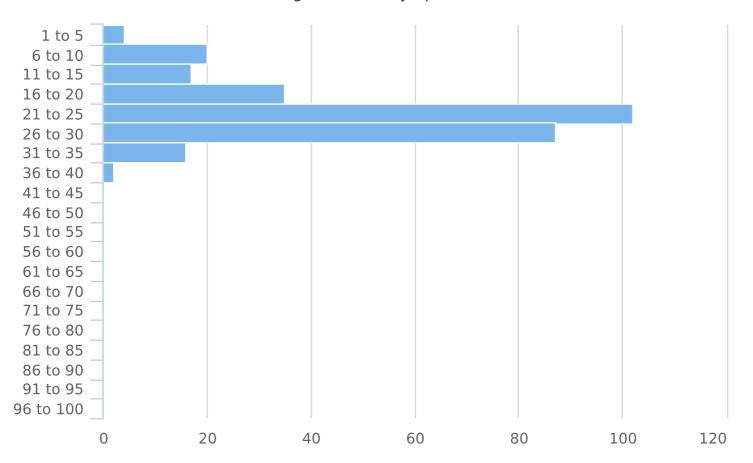


Generated by Christopher Irwin from City of Dunwoody on Sep 25, 2019 at 6:27:50 AM

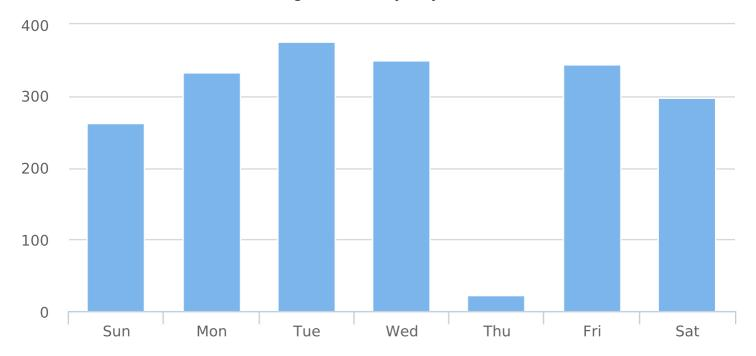
Time View: By Day of Week (Avg Volumes)
Speed Bins: Size 5, Range 1 to 100
Site: Kings Down Cir at N Springs DR, EB

Time of Day: 0:00 to 23:59 Dates: 4/12/2019 to 4/18/2019

Average Vehicles by Speed Bin



Average Volume by Day of Week







Generated by Christopher Irwin from City of Dunwoody on Sep 25, 2019 at 6:30:4 AM

Time View: By Week (Total Volumes) Speed Bins: Size 5, Range 1 to 100 Site: Kings Down Cir at N Springs DR, EB

Time of Day: 0:00 to 23:59

Dates: 4/12/2019 to 4/18/2019

Week	Spd Lim	1 to 5	6 to 10	11 to 15	16 to 20	21 to 25	26 to 30	31 to 35	36 to 40	41 to 45	46 to 50	51 to 55	56 to 60	61 to 65	66 to 70	71 to 75	76 to 80	81 to 85	86 to 90	91 to 95	96 to 100	Avg Spd	Total #
4/7/2019	25	7	32	36	90	222	208	41	5	1	0	0	0	0	0	0	0	0	0	0	0	23.5	642
4/14/2019	25	23	110	83	157	494	402	70	6	0	0	0	0	0	0	0	0	0	0	0	0	23.2	1345
Total #		30	142	119	247	716	610	111	11	1	0	0	0	0	0	0	0	0	0	0	0	23.4	1987



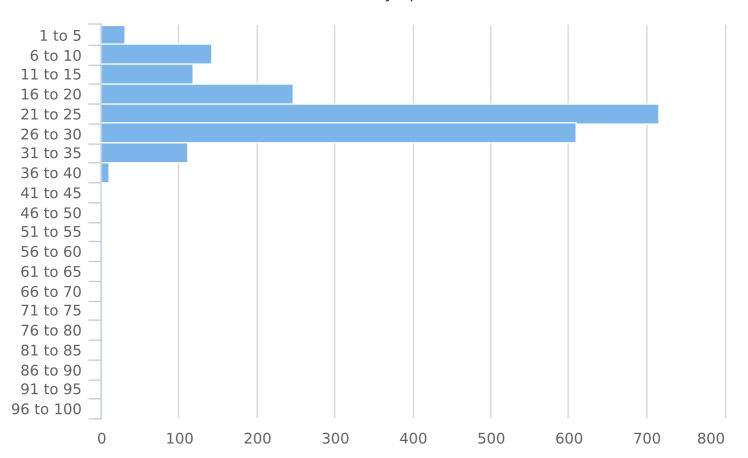


Generated by Christopher Irwin from City of Dunwoody on Sep 25, 2019 at 6:30:4 AM

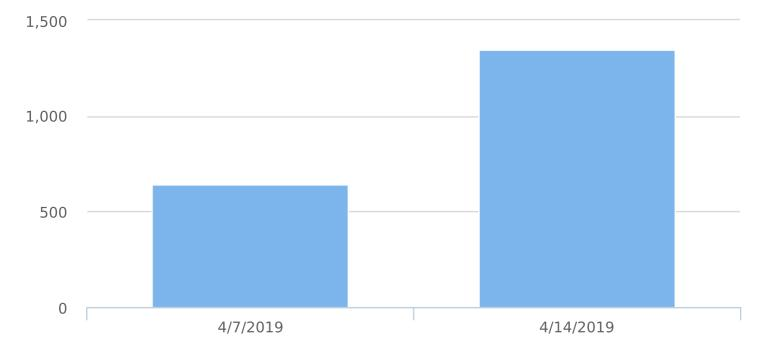
Time View: By Week (Total Volumes)
Speed Bins: Size 5, Range 1 to 100
Site: Kings Down Cir at N Springs DR, EB

Time of Day: 0:00 to 23:59 Dates: 4/12/2019 to 4/18/2019

Total Vehicles by Speed Bin



Total Volume by Week







Generated by Christopher Irwin from City of Dunwoody on Sep 25, 2019 at 6:38:37 AM

Time View: By Date (Total Volumes)
Speed Bins: Size 5, Range 1 to 100

12.	 45.	46.	17.	10.	10.	20.	21.	22.	22.	

Date	00: 00	01: 00	02: 00	03: 00	04: 00	05: 00	06: 00	07: 00	08: 00	09: 00	10: 00	11: 00	12: 00	13: 00	14: 00	15: 00	16: 00	17: 00	18: 00	19: 00	20: 00	21: 00	22: 00	23: 00	Total
4/12/20 19	0	0	0	0	1	9	9	41	24	22	27	26	28	18	18	21	20	24	17	10	13	7	3	7	345
4/13/20 19	1	2	0	0	0	4	4	9	10	22	23	24	28	30	23	28	21	13	17	16	3	8	8	3	297
4/14/20 19	2	0	1	0	0	0	2	5	12	17	13	11	8	17	14	13	27	34	20	10	9	3	4	41	263
4/15/20 19	0	0	0	0	2	4	7	34	32	33	20	17	23	28	19	16	30	27	13	15	6	5	2	0	333
4/16/20 19	0	1	0	0	1	6	9	40	33	32	14	14	45	31	24	21	20	24	23	15	12	6	4	1	376
4/17/20 19	0	0	0	0	0	7	9	27	30	28	24	25	30	19	25	24	18	23	18	24	12	2	5	0	350
4/18/20 19	1	0	0	0	4	6	12	0	0	0	0	0	0	0	0	0	0	0	0	0	0	0	0	0	23
Total #	4	3	1	0	8	36	52	156	141	154	121	117	162	143	123	123	136	145	108	90	55	31	26	52	1987



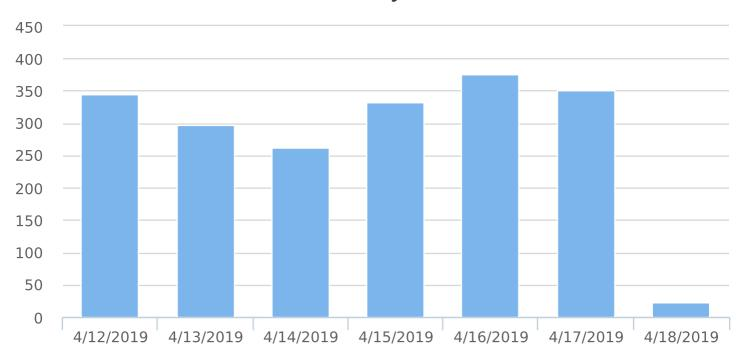


Generated by Christopher Irwin from City of Dunwoody on Sep 25, 2019 at 6:38:37 AM

Time View: By Date (Total Volumes) Speed Bins: Size 5, Range 1 to 100 Site: Kings Down Cir at N Springs DR, EB

Time of Day: 0:00 to 23:59 Dates: 4/12/2019 to 4/18/2019

Volume by Date







Generated by Christopher Irwin from City of Dunwoody on Sep 25, 2019 at 6:37:25 AM

Time View: By Day of Week (Avg Volumes)
Speed Bins: Size 5, Range 1 to 100
Site: Kings Down Cir at N Springs DR, EB

Day of Week	00: 00	01: 00	02: 00	03: 00	04: 00	05: 00	06: 00	07: 00	08: 00	09: 00	10: 00	11: 00	12: 00	13: 00	14: 00	15: 00	16: 00	17: 00	18: 00	19: 00	20: 00	21: 00	22: 00	23: 00	Total
Sun	2	0	1	0	0	0	2	5	12	17	13	11	8	17	14	13	27	34	20	10	9	3	4	41	263
Mon	0	0	0	0	2	4	7	34	32	33	20	17	23	28	19	16	30	27	13	15	6	5	2	0	333
Tue	0	1	0	0	1	6	9	40	33	32	14	14	45	31	24	21	20	24	23	15	12	6	4	1	376
Wed	0	0	0	0	0	7	9	27	30	28	24	25	30	19	25	24	18	23	18	24	12	2	5	0	350
Thu	1	0	0	0	4	6	12	0	0	0	0	0	0	0	0	0	0	0	0	0	0	0	0	0	23
Fri	0	0	0	0	1	9	9	41	24	22	27	26	28	18	18	21	20	24	17	10	13	7	3	7	345
Sat	1	2	0	0	0	4	4	9	10	22	23	24	28	30	23	28	21	13	17	16	3	8	8	3	297
Avg#	1	0	0	0	1	5	7	22	20	22	17	17	23	20	18	18	19	21	15	13	8	4	4	7	284



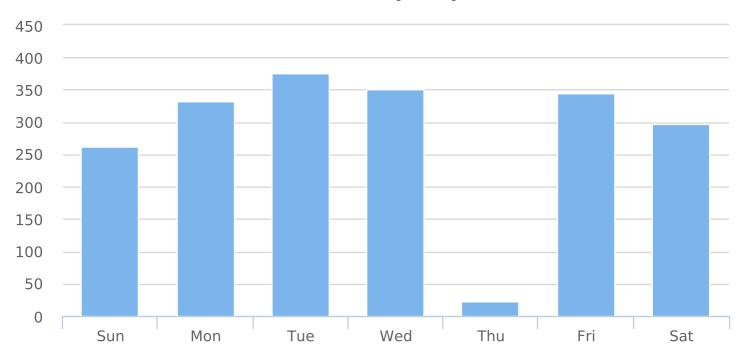


Generated by Christopher Irwin from City of Dunwoody on Sep 25, 2019 at 6:37:25 AM

Time View: By Day of Week (Avg Volumes)
Speed Bins: Size 5, Range 1 to 100
Site: Kings Down Cir at N Springs DR, EB

Time of Day: 0:00 to 23:59 Dates: 4/12/2019 to 4/18/2019

Volume by Day







Generated by Christopher Irwin from City of Dunwoody on Sep 25, 2019 at 6:39:36 AM

Time View: By Week (Total Volumes) Speed Bins: Size 5, Range 1 to 100 Site: Kings Down Cir at N Springs DR, EB

Week	00: 00	01: 00	02: 00	03: 00	04: 00	05: 00	06: 00	07: 00	08: 00	09: 00	10: 00	11: 00	12: 00	13: 00	14: 00	15: 00	16: 00	17: 00	18: 00	19: 00	20: 00	21: 00	22: 00	23: 00	Total
4/7/201 9	1	2	0	0	1	13	13	50	34	44	50	50	56	48	41	49	41	37	34	26	16	15	11	10	642
4/14/20 19	3	1	1	0	7	23	39	106	107	110	71	67	106	95	82	74	95	108	74	64	39	16	15	42	1345
Total #	4	3	1	0	8	36	52	156	141	154	121	117	162	143	123	123	136	145	108	90	55	31	26	52	1987





Generated by Christopher Irwin from City of Dunwoody on Sep 25, 2019 at 6:39:36 AM

Time View: By Week (Total Volumes)
Speed Bins: Size 5, Range 1 to 100
Site: Kings Down Cir at N Springs DR, EB

Time of Day: 0:00 to 23:59 Dates: 4/12/2019 to 4/18/2019

Volume by Week

