

Speed Summary Report



Generated by Christopher Irwin from City of Dunwoody on Sep 10, 2019 at 8:47:16 AM

Time of Day: 0:00 to 23:59 Dates: 9/3/2019 to 9/9/2019 Site: Old Springhouse Ln and GeorgetownvWay, EB

Overall Summary

Total Days of Data: 7 Speed Limit: 25

Average Speed: 21.16 50th Percentile Speed: 21.49 85th Percentile Speed: 24.94 Pace Speed Range: 17.0-27.0 Minimum Speed: 5.0 Maximum Speed: 40.0

Display Status: Speed Display Average Volume per Day: 651.9

Total Volume: 4563.0





Generated by Christopher Irwin from City of Dunwoody on Sep 10, 2019 at 9:3:7 AM

Time View: By Date (Total Volumes) Speed Bins: Size 5, Range 1 to 100

Site: Old Springhouse Ln and GeorgetownvWay, EB

Date	Spd Lim	1 to 5	6 to 10	11 to 15	16 to 20	21 to 25	26 to 30	31 to 35	36 to 40	41 to 45	46 to 50	51 to 55	56 to 60	61 to 65	66 to 70	71 to 75	76 to 80	81 to 85	86 to 90	91 to 95	96 to 100	Avg Spd	Total #
9/3/2019	25	5	34	58	101	169	96	23	4	0	0	0	0	0	0	0	0	0	0	0	0	20.8	490
9/4/2019	25	5	37	62	170	373	118	16	1	0	0	0	0	0	0	0	0	0	0	0	0	20.9	782
9/5/2019	25	6	36	33	135	335	116	14	3	0	0	0	0	0	0	0	0	0	0	0	0	20.3	678
9/6/2019	25	5	25	32	140	329	130	12	2	0	0	0	0	0	0	0	0	0	0	0	0	21.0	675
9/7/2019	25	15	25	34	139	362	134	15	1	0	0	0	0	0	0	0	0	0	0	0	0	21.6	725
9/8/2019	25	6	30	20	91	302	132	23	1	0	0	0	0	0	0	0	0	0	0	0	0	22.5	605
9/9/2019	25	5	27	26	96	316	122	16	0	0	0	0	0	0	0	0	0	0	0	0	0	22.0	608
Total #		47	214	265	872	2186	848	119	12	0	0	0	0	0	0	0	0	0	0	0	0	21.3	4563

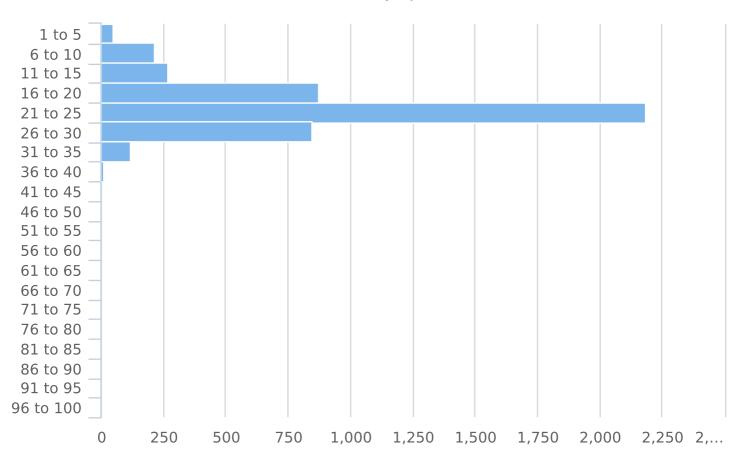




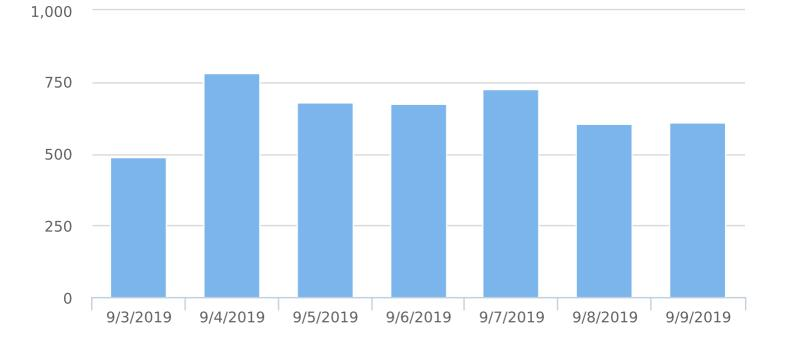
Generated by Christopher Irwin from City of Dunwoody on Sep 10, 2019 at 9:3:7 AM

Time of Day: 0:00 to 23:59 Dates: 9/3/2019 to 9/9/2019 Time View: By Date (Total Volumes)
Speed Bins: Size 5, Range 1 to 100
Site: Old Springhouse Ln and
GeorgetownvWay, EB

Total Vehicles by Speed Bin



Total Volume by Date







Generated by Christopher Irwin from City of Dunwoody on Sep 10, 2019 at 9:0:47 AM

Time View: By Hour (Total Volumes)
Speed Bins: Size 5, Range 1 to 100
Time of Day: 0:00 to 23:59
Site: Old Springhouse Ln and

GeorgetownvWay, EB

Dates: 9/3/2019 to 9/9/2019

				L	Jaies	: 9/3/	2019	10 9/	9/20	19										Geo	3		,
Hour	Spd Lim	1 to 5	6 to 10	11 to 15	16 to 20	21 to 25	26 to 30	31 to 35	36 to 40	41 to 45	46 to 50	51 to 55	56 to 60	61 to 65	66 to 70	71 to 75	76 to 80	81 to 85	86 to 90	91 to 95	96 to 100	Avg Spd	Total #
0:00	25	1	1	1	6	13	5	1	0	0	0	0	0	0	0	0	0	0	0	0	0	20.2	28
1:00	25	1	2	0	6	9	4	0	0	0	0	0	0	0	0	0	0	0	0	0	0	20.8	22
2:00	25	0	1	0	1	8	3	0	0	0	0	0	0	0	0	0	0	0	0	0	0	22.2	13
3:00	25	0	0	0	1	1	2	0	0	0	0	0	0	0	0	0	0	0	0	0	0	23.3	4
4:00	25	0	2	0	1	1	0	0	0	0	0	0	0	0	0	0	0	0	0	0	0	17.5	4
5:00	25	0	1	1	6	5	4	0	0	0	0	0	0	0	0	0	0	0	0	0	0	18.5	17
6:00	25	2	18	15	16	46	7	0	0	0	0	0	0	0	0	0	0	0	0	0	0	18.5	104
7:00	25	2	16	20	48	84	26	4	0	0	0	0	0	0	0	0	0	0	0	0	0	19.2	200
8:00	25	4	14	16	47	89	31	4	0	0	0	0	0	0	0	0	0	0	0	0	0	21.2	205
9:00	25	3	8	18	54	98	38	7	0	0	0	0	0	0	0	0	0	0	0	0	0	21.6	226
10:00	25	3	14	13	36	106	31	8	0	0	0	0	0	0	0	0	0	0	0	0	0	21.4	211
11:00	25	0	7	19	39	127	36	4	0	0	0	0	0	0	0	0	0	0	0	0	0	21.7	232
12:00	25	8	14	15	57	127	56	14	0	0	0	0	0	0	0	0	0	0	0	0	0	21.7	291
13:00	25	1	3	10	42	138	70	6	1	0	0	0	0	0	0	0	0	0	0	0	0	22.9	271
14:00	25	1	11	15	37	133	58	13	1	0	0	0	0	0	0	0	0	0	0	0	0	22.6	269
15:00	25	4	12	20	53	170	59	7	2	0	0	0	0	0	0	0	0	0	0	0	0	22.1	327
16:00	25	2	10	18	60	189	87	13	1	0	0	0	0	0	0	0	0	0	0	0	0	22.6	380
17:00	25	3	20	20	84	219	96	11	1	0	0	0	0	0	0	0	0	0	0	0	0	22.0	454
18:00	25	1	20	19	70	186	87	10	1	0	0	0	0	0	0	0	0	0	0	0	0	22.3	394
19:00	25	5	11	12	76	162	74	9	2	0	0	0	0	0	0	0	0	0	0	0	0	22.0	351
20:00	25	4	13	9	62	110	26	2	1	0	0	0	0	0	0	0	0	0	0	0	0	20.9	227
21:00	25	2	12	14	37	78	23	2	1	0	0	0	0	0	0	0	0	0	0	0	0	20.1	169
22:00	25	0	2	4	15	56	16	2	1	0	0	0	0	0	0	0	0	0	0	0	0	22.3	96
23:00	25	0	2	6	18	31	9	2	0	0	0	0	0	0	0	0	0	0	0	0	0	20.4	68
Total #		47	214	265	872	2186	848	119	12	0	0	0	0	0	0	0	0	0	0	0	0	21.2	4563





Generated by Christopher Irwin from City of Dunwoody on Sep 10, 2019 at 9:0:47 AM

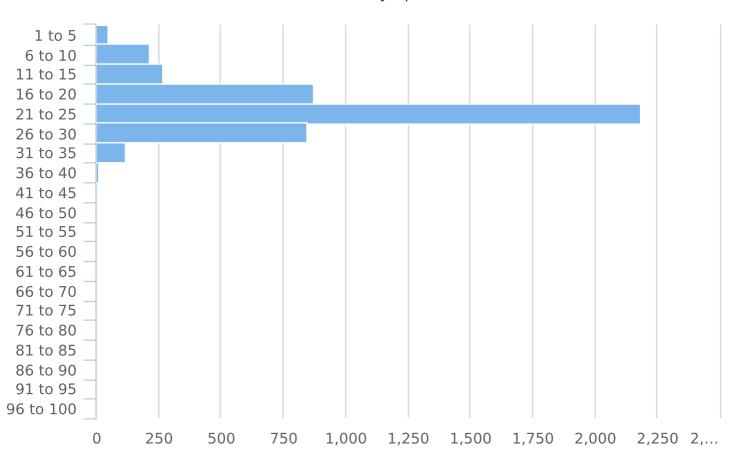
Speed Bins: Size 5, Range 1 to 100 Time of Day: 0:00 to 23:59

Site: Old Springhouse Ln and GeorgetownvWay, EB

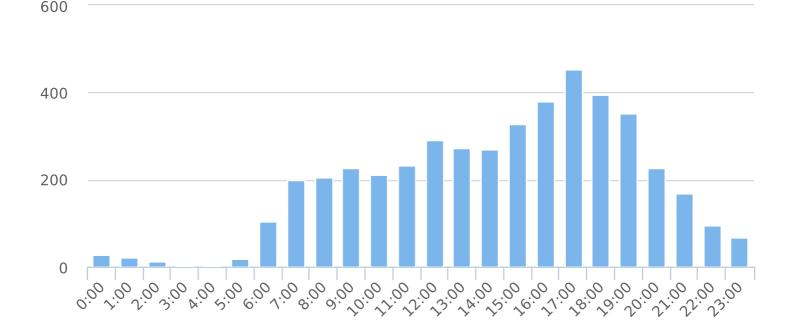
Time View: By Hour (Total Volumes)

Dates: 9/3/2019 to 9/9/2019

Total Vehicles by Speed Bin



Total Volume by Hour







Generated by Christopher Irwin from City of Dunwoody on Sep 10, 2019 at 9:1:49 AM

Time View: By Day of Week (Avg Volumes) Speed Bins: Size 5, Range 1 to 100

Site: Old Springhouse Ln and GeorgetownvWay, EB

Day of Week	Spd Lim	1 to 5	6 to 10	11 to 15	16 to 20	21 to 25	26 to 30	31 to 35	36 to 40	41 to 45	46 to 50	51 to 55	56 to 60	61 to 65	66 to 70	71 to 75	76 to 80	81 to 85	86 to 90	91 to 95	96 to 100	Avg Spd	Avg #
Sun	25	6	30	20	91	302	132	23	1	0	0	0	0	0	0	0	0	0	0	0	0	22.5	605
Mon	25	5	27	26	96	316	122	16	0	0	0	0	0	0	0	0	0	0	0	0	0	22.0	608
Tue	25	5	34	58	101	169	96	23	4	0	0	0	0	0	0	0	0	0	0	0	0	20.8	490
Wed	25	5	37	62	170	373	118	16	1	0	0	0	0	0	0	0	0	0	0	0	0	20.9	782
Thu	25	6	36	33	135	335	116	14	3	0	0	0	0	0	0	0	0	0	0	0	0	20.3	678
Fri	25	5	25	32	140	329	130	12	2	0	0	0	0	0	0	0	0	0	0	0	0	21.0	675
Sat	25	15	25	34	139	362	134	15	1	0	0	0	0	0	0	0	0	0	0	0	0	21.6	725
Avg#		7	31	38	125	312	121	17	2	0	0	0	0	0	0	0	0	0	0	0	0	21.3	652

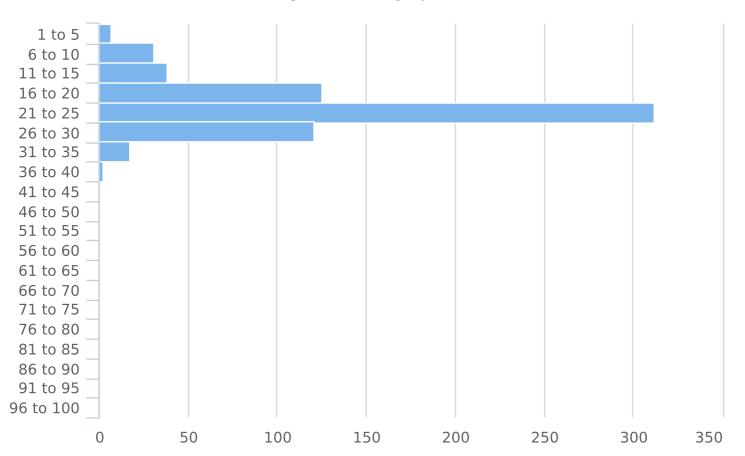




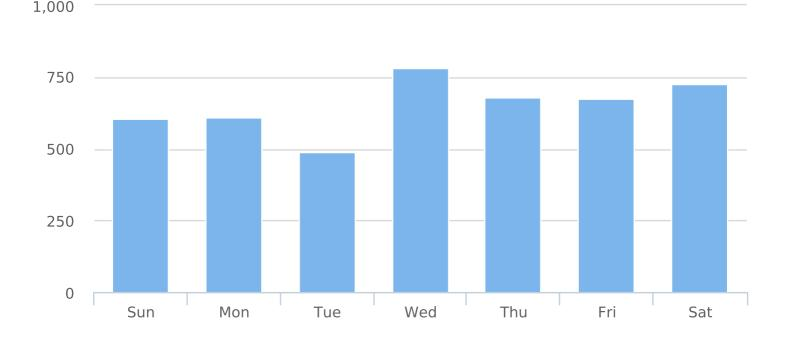
Generated by Christopher Irwin from City of Dunwoody on Sep 10, 2019 at 9:1:49 AM

Time of Day: 0:00 to 23:59 Dates: 9/3/2019 to 9/9/2019 Time View: By Day of Week (Avg Volumes)
Speed Bins: Size 5, Range 1 to 100
Site: Old Springhouse Ln and
GeorgetownvWay, EB

Average Vehicles by Speed Bin



Average Volume by Day of Week





Generated by Christopher Irwin from City of Dunwoody on Sep 10, 2019 at 9:4:38 AM

Time View: By Week (Total Volumes) Speed Bins: Size 5, Range 1 to 100

Site: Old Springhouse Ln and GeorgetownvWay, EB

Week	Spd Lim	1 to 5	6 to 10	11 to 15	16 to 20	21 to 25	26 to 30	31 to 35	36 to 40	41 to 45	46 to 50	51 to 55	56 to 60	61 to 65	66 to 70	71 to 75	76 to 80	81 to 85	86 to 90	91 to 95	96 to 100	Avg Spd	Total #
9/1/2019	25	36	157	219	685	1568	594	80	11	0	0	0	0	0	0	0	0	0	0	0	0	20.9	3350
9/8/2019	25	11	57	46	187	618	254	39	1	0	0	0	0	0	0	0	0	0	0	0	0	22.3	1213
Total #		47	214	265	872	2186	848	119	12	0	0	0	0	0	0	0	0	0	0	0	0	21.6	4563

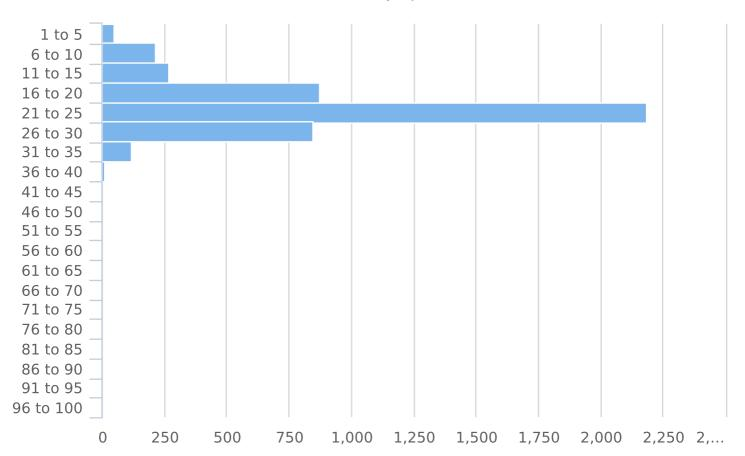




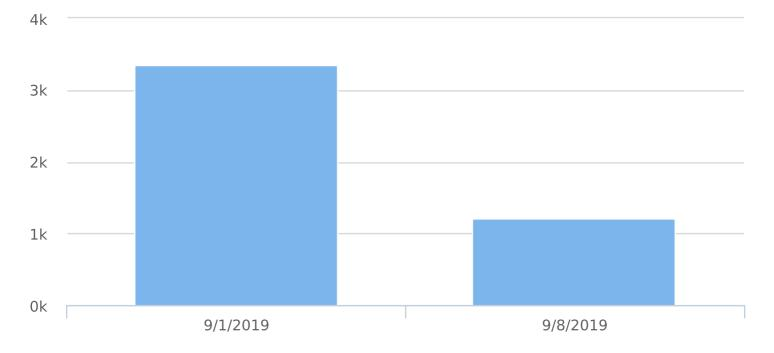
Generated by Christopher Irwin from City of Dunwoody on Sep 10, 2019 at 9:4:38 AM

Time of Day: 0:00 to 23:59 Dates: 9/3/2019 to 9/9/2019 Time View: By Week (Total Volumes)
Speed Bins: Size 5, Range 1 to 100
Site: Old Springhouse Ln and
GeorgetownvWay, EB

Total Vehicles by Speed Bin



Total Volume by Week







Generated by Christopher Irwin from City of Dunwoody on Sep 10, 2019 at 9:6:59 AM

Time View: By Date (Total Volumes) Speed Bins: Size 5, Range 1 to 100

Site: Old Springhouse Ln and GeorgetownvWay, EB

Date	00: 00	01: 00	02: 00	03: 00	04: 00	05: 00	06: 00	07: 00	08: 00	09: 00	10: 00	11: 00	12: 00	13: 00	14: 00	15: 00	16: 00	17: 00	18: 00	19: 00	20: 00	21: 00	22: 00	23: 00	Total
9/3/201 9	0	0	0	0	0	0	0	0	0	44	33	31	35	30	32	47	51	52	45	44	29	12	1	4	490
9/4/201	3	0	0	0	0	11	38	89	66	21	23	30	37	23	35	57	50	84	84	52	31	30	11	7	782
9/5/201	3	1	1	0	3	1	16	36	22	26	29	25	43	34	31	50	59	77	62	61	36	37	20	5	678
9/6/201	3	6	2	1	0	1	18	25	26	26	23	31	28	43	42	45	62	79	59	56	34	26	20	19	675
9/7/201	7	9	6	2	0	0	9	12	54	47	51	47	58	46	53	48	43	44	38	37	37	29	26	22	725
9/8/201 9	12	4	3	1	0	0	3	13	17	35	37	42	52	58	36	37	54	49	49	51	24	15	9	4	605
9/9/201	0	2	1	0	1	4	20	25	20	27	15	26	38	37	40	43	61	69	57	50	36	20	9	7	608
Total #	28	22	13	4	4	17	104	200	205	226	211	232	291	271	269	327	380	454	394	351	227	169	96	68	4563





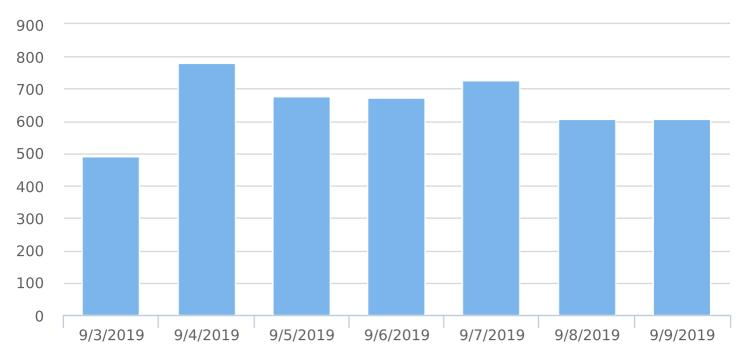
Generated by Christopher Irwin from City of Dunwoody on Sep 10, 2019 at 9:6:59 AM

Time View: By Date (Total Volumes)
Speed Bins: Size 5, Range 1 to 100

Site: Old Springhouse Ln and GeorgetownvWay, EB

Time of Day: 0:00 to 23:59 Dates: 9/3/2019 to 9/9/2019

Volume by Date







Generated by Christopher Irwin from City of Dunwoody on Sep 10, 2019 at 9:7:52 AM

Time View: By Week (Total Volumes) Speed Bins: Size 5, Range 1 to 100

Site: Old Springhouse Ln and

GeorgetownvWay, EB

Week	00: 00	01: 00	02: 00	03: 00	04: 00	05: 00	06: 00	07: 00	08: 00	09: 00	10: 00	11: 00	12: 00	13: 00	14: 00	15: 00	16: 00	17: 00	18: 00	19: 00	20: 00	21: 00	22: 00	23: 00	Total
9/1/201 9	16	16	9	3	3	13	81	162	168	164	159	164	201	176	193	247	265	336	288	250	167	134	78	57	3350
9/8/201 9	12	6	4	1	1	4	23	38	37	62	52	68	90	95	76	80	115	118	106	101	60	35	18	11	1213
Total #	28	22	13	4	4	17	104	200	205	226	211	232	291	271	269	327	380	454	394	351	227	169	96	68	4563

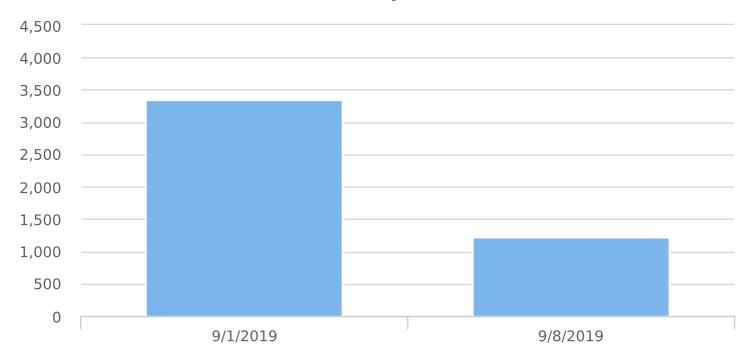




Generated by Christopher Irwin from City of Dunwoody on Sep 10, 2019 at 9:7:52 AM

Time of Day: 0:00 to 23:59 Dates: 9/3/2019 to 9/9/2019 Time View: By Week (Total Volumes)
Speed Bins: Size 5, Range 1 to 100
Site: Old Springhouse Ln and
GeorgetownvWay, EB

Volume by Week







Generated by Christopher Irwin from City of Dunwoody on Sep 10, 2019 at 9:6:3 AM

Time View: By Day of Week (Avg Volumes) Speed Bins: Size 5, Range 1 to 100

Site: Old Springhouse Ln and

GeorgetownvWay, EB

Day of Week		01: 00	02: 00	03: 00	04: 00	05: 00	06: 00	07: 00	08: 00	09: 00	10: 00	11: 00	12: 00	13: 00	14: 00	15: 00	16: 00	17: 00	18: 00	19: 00	20: 00	21: 00	22: 00	23: 00	Total
Sun	12	4	3	1	0	0	3	13	17	35	37	42	52	58	36	37	54	49	49	51	24	15	9	4	605
Mon	0	2	1	0	1	4	20	25	20	27	15	26	38	37	40	43	61	69	57	50	36	20	9	7	608
Tue	0	0	0	0	0	0	0	0	0	44	33	31	35	30	32	47	51	52	45	44	29	12	1	4	490
Wed	3	0	0	0	0	11	38	89	66	21	23	30	37	23	35	57	50	84	84	52	31	30	11	7	782
Thu	3	1	1	0	3	1	16	36	22	26	29	25	43	34	31	50	59	77	62	61	36	37	20	5	678
Fri	3	6	2	1	0	1	18	25	26	26	23	31	28	43	42	45	62	79	59	56	34	26	20	19	675
Sat	7	9	6	2	0	0	9	12	54	47	51	47	58	46	53	48	43	44	38	37	37	29	26	22	725
Avg #	4	3	2	1	1	2	15	29	29	32	30	33	42	39	38	47	54	65	56	50	32	24	14	10	652





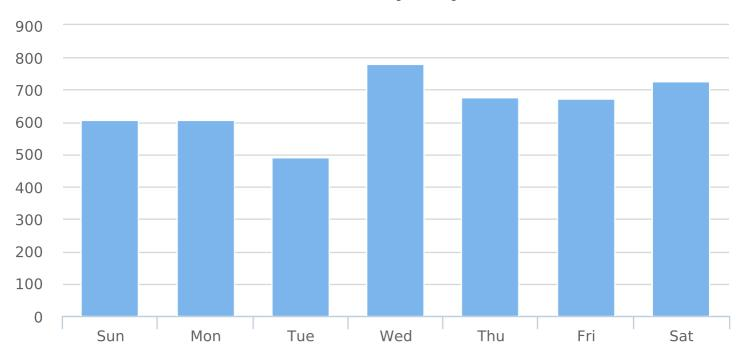
Generated by Christopher Irwin from City of Dunwoody on Sep 10, 2019 at 9:6:3 AM

Time View: By Day of Week (Avg Volumes) Speed Bins: Size 5, Range 1 to 100

Site: Old Springhouse Ln and GeorgetownvWay, EB

Time of Day: 0:00 to 23:59 Dates: 9/3/2019 to 9/9/2019

Volume by Day







Generated by Christopher Irwin from City of Dunwoody on Sep 10, 2019 at 8:59:28 AM

Time View: By Hour (Avg Volumes) Speed Bins: Size 5, Range 1 to 100 Site: Old Springhouse Ln and

e: Old Springnouse Ln and GeorgetownvWay, EB

				L	ates	: 9/3/	2019	to 9/	9/20	19											. 90		vvay,
Hour	Spd Lim	1 to 5	6 to 10	11 to 15	16 to 20	21 to 25	26 to 30	31 to 35	36 to 40	41 to 45	46 to 50	51 to 55	56 to 60	61 to 65	66 to 70	71 to 75	76 to 80	81 to 85	86 to 90	91 to 95	96 to 100	Avg Spd	Avg #
0:00	25	0	0	0	1	3	1	0	0	0	0	0	0	0	0	0	0	0	0	0	0	20.2	6
1:00	25	0	0	0	1	2	1	0	0	0	0	0	0	0	0	0	0	0	0	0	0	20.8	4
2:00	25	0	0	0	0	2	1	0	0	0	0	0	0	0	0	0	0	0	0	0	0	22.2	3
3:00	25	0	0	0	0	0	1	0	0	0	0	0	0	0	0	0	0	0	0	0	0	23.3	1
4:00	25	0	1	0	1	1	0	0	0	0	0	0	0	0	0	0	0	0	0	0	0	17.5	2
5:00	25	0	0	0	2	1	1	0	0	0	0	0	0	0	0	0	0	0	0	0	0	18.5	4
6:00	25	0	3	3	3	8	1	0	0	0	0	0	0	0	0	0	0	0	0	0	0	18.5	17
7:00	25	0	3	3	8	14	4	1	0	0	0	0	0	0	0	0	0	0	0	0	0	19.2	33
8:00	25	1	2	3	8	15	5	1	0	0	0	0	0	0	0	0	0	0	0	0	0	21.2	34
9:00	25	0	1	3	8	14	5	1	0	0	0	0	0	0	0	0	0	0	0	0	0	21.6	32
10:00	25	0	2	2	5	15	4	1	0	0	0	0	0	0	0	0	0	0	0	0	0	21.4	30
11:00	25	0	1	3	6	18	5	1	0	0	0	0	0	0	0	0	0	0	0	0	0	21.7	33
12:00	25	1	2	2	8	18	8	2	0	0	0	0	0	0	0	0	0	0	0	0	0	21.7	42
13:00	25	0	0	1	6	20	10	1	0	0	0	0	0	0	0	0	0	0	0	0	0	22.9	39
14:00	25	0	2	2	5	19	8	2	0	0	0	0	0	0	0	0	0	0	0	0	0	22.6	38
15:00	25	1	2	3	8	24	8	1	0	0	0	0	0	0	0	0	0	0	0	0	0	22.1	47
16:00	25	0	1	3	9	27	12	2	0	0	0	0	0	0	0	0	0	0	0	0	0	22.6	54
17:00	25	0	3	3	12	31	14	2	0	0	0	0	0	0	0	0	0	0	0	0	0	22.0	65
18:00	25	0	3	3	10	27	12	1	0	0	0	0	0	0	0	0	0	0	0	0	0	22.3	56
19:00	25	1	2	2	11	23	11	1	0	0	0	0	0	0	0	0	0	0	0	0	0	22.0	50
20:00	25	1	2	1	9	16	4	0	0	0	0	0	0	0	0	0	0	0	0	0	0	20.9	32
21:00	25	0	2	2	5	11	3	0	0	0	0	0	0	0	0	0	0	0	0	0	0	20.1	24
22:00	25	0	0	1	2	8	2	0	0	0	0	0	0	0	0	0	0	0	0	0	0	22.3	14
23:00	25	0	0	1	3	4	1	0	0	0	0	0	0	0	0	0	0	0	0	0	0	20.4	
Avg #		0	1	2	5	13	5	1	0	0	0	0	0	0	0	0	0	0	0	0	0	21.2	28





Generated by Christopher Irwin from City of Dunwoody on Sep 10, 2019 at 8:59:28 AM

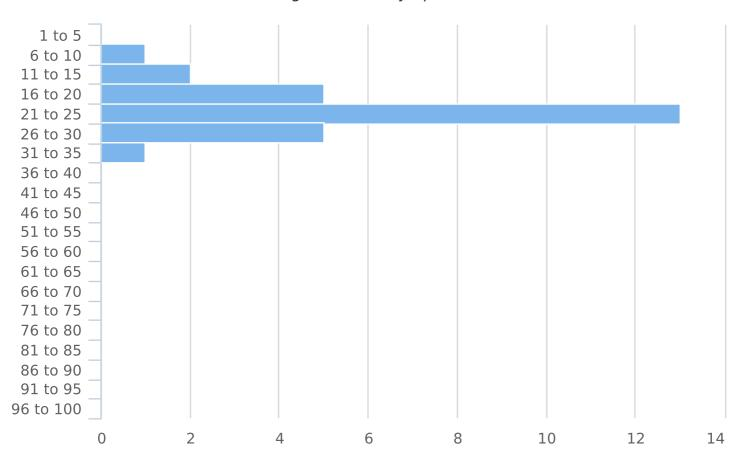
Speed Bins: Size 5, Range 1 to 100 Site: Old Springhouse Ln and Time of Day: 0:00 to 23:59

GeorgetownvWay, EB

Time View: By Hour (Avg Volumes)

Dates: 9/3/2019 to 9/9/2019

Average Vehicles by Speed Bin



Average Volume by Hour

