Speed Summary Report



Generated by Chris Irwin from City of Dunwoody on Sep 3, 2019 at 9:34:18 AM



Time of Day: 0:00 to 23:59 Dates: 8/27/2019 to 9/2/2019

Overall Summary

Total Days of Data: 7 Speed Limit: 25 Average Speed: 26.9 50th Percentile Speed: 26.76 85th Percentile Speed: 31.09 Pace Speed Range: 22.0-32.0 Site: Stonington Rd/Stonington Cir, WB

Minimum Speed: 5.0 Maximum Speed: 64.0 Display Status: Speed Display Average Volume per Day: 736.6 Total Volume: 5156.0



Generated by Chris Irwin from City of Dunwoody on Sep 3, 2019 at 9:39:43 AM



Time View: By Date (Total Volumes) Speed Bins: Size 5, Range 1 to 100 Site: Stonington Rd/Stonington Cir, WB

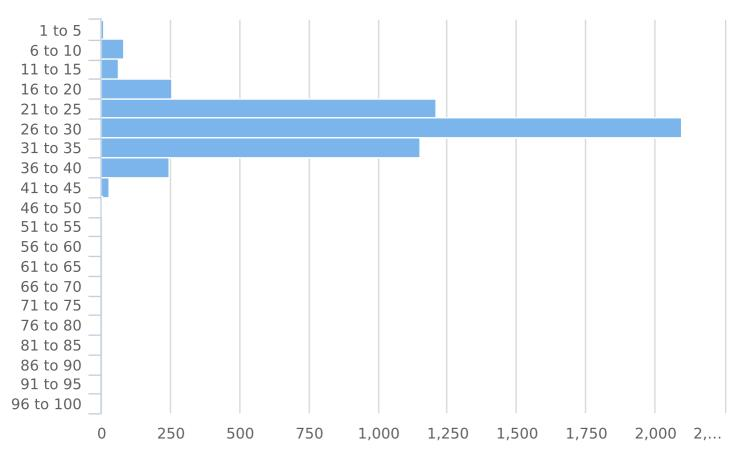
Date	Spd Lim	1 to 5	6 to 10	11 to 15	16 to 20	21 to 25	26 to 30	31 to 35	36 to 40	41 to 45	46 to 50	51 to 55	56 to 60	61 to 65	66 to 70	71 to 75	76 to 80	81 to 85	86 to 90	91 to 95	96 to 100	Avg Spd	Total #
8/27/2019	25	2	13	4	37	222	437	238	47	3	0	0	0	1	0	0	0	0	0	0	0	28.2	1004
8/28/2019	25	3	6	13	40	211	380	216	51	11	3	0	0	0	0	0	0	0	0	0	0	28.1	934
8/29/2019	25	3	18	9	46	270	472	225	45	5	0	0	0	0	0	0	0	0	0	0	0	26.4	1093
8/30/2019	25	0	10	13	53	195	334	201	54	5	3	0	0	0	0	0	0	0	0	0	0	28.6	868
8/31/2019	25	1	12	7	28	108	169	115	21	3	0	0	0	0	0	0	0	0	0	0	0	26.9	464
9/1/2019	25	2	11	13	31	88	136	84	19	1	0	0	0	0	0	0	0	0	0	0	0	25.5	385
9/2/2019	25	1	11	6	21	116	170	72	11	0	0	0	0	0	0	0	0	0	0	0	0	25.6	408
Total #		12	81	65	256	1210	2098	1151	248	28	6	0	0	1	0	0	0	0	0	0	0	27.0	5156



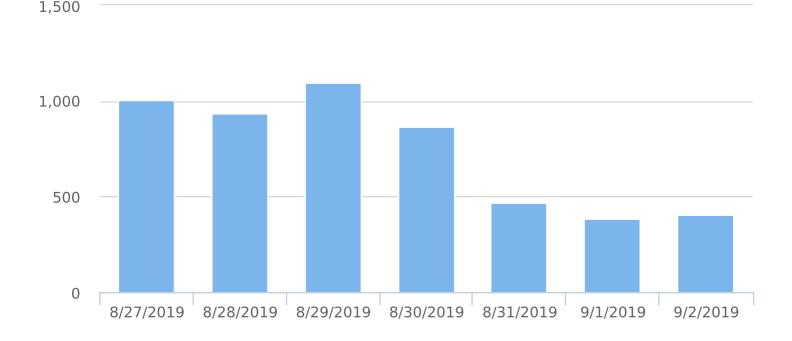
Generated by Chris Irwin from City of Dunwoody on Sep 3, 2019 at 9:39:43 AM

Time View: By Date (Total Volumes) Speed Bins: Size 5, Range 1 to 100 Site: Stonington Rd/Stonington Cir, WB

Time of Day: 0:00 to 23:59 Dates: 8/27/2019 to 9/2/2019



Total Volume by Date





Generated by Chris Irwin from City of Dunwoody on Sep 3, 2019 at 9:37:37 AM



Time View: By Hour (Total Volumes) Speed Bins: Size 5, Range 1 to 100 Site: Stonington Rd/Stonington Cir, WB

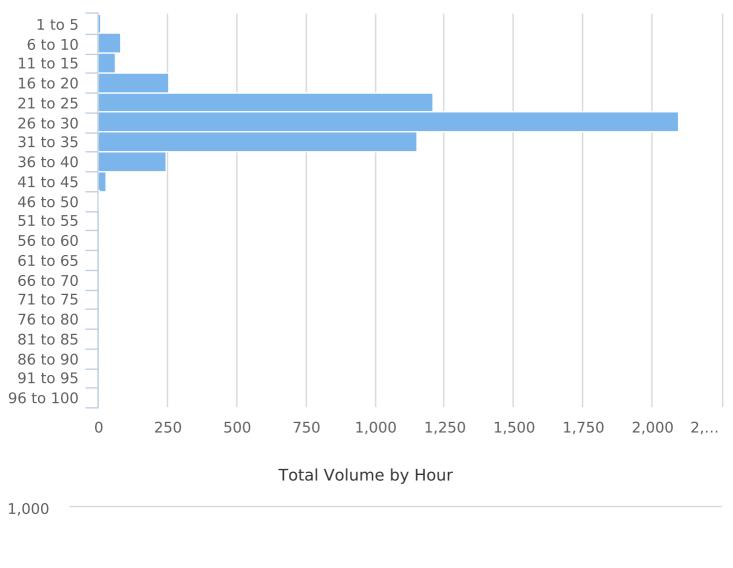
Hour	Spd Lim	1 to 5	6 to 10	11 to 15	16 to 20	21 to 25	26 to 30	31 to 35	36 to 40	41 to 45	46 to 50	51 to 55	56 to 60	61 to 65	66 to 70	71 to 75	76 to 80	81 to 85	86 to 90	91 to 95	96 to 100	Avg Spd	Total #
0:00	25	0	0	1	0	6	11	4	1	0	0	0	0	0	0	0	0	0	0	0	0	28.5	23
1:00	25	0	0	0	1	2	4	4	0	1	0	0	0	0	0	0	0	0	0	0	0	30.2	12
2:00	25	0	0	1	1	4	1	1	0	0	0	0	0	0	0	0	0	0	0	0	0	25.7	8
3:00	25	0	0	0	2	2	1	0	0	0	0	0	0	0	0	0	0	0	0	0	0	22.7	5
4:00	25	0	0	0	0	3	3	1	0	0	0	0	0	0	0	0	0	0	0	0	0	26.3	7
5:00	25	0	2	0	0	3	6	2	0	0	0	0	0	1	0	0	0	0	0	0	0	27.4	14
6:00	25	0	1	1	2	12	28	4	3	0	1	0	0	0	0	0	0	0	0	0	0	26.9	52
7:00	25	3	7	2	21	68	103	45	10	2	0	0	0	0	0	0	0	0	0	0	0	26.9	261
8:00	25	2	1	1	11	59	82	39	7	2	0	0	0	0	0	0	0	0	0	0	0	26.7	204
9:00	25	1	3	4	8	35	50	27	8	1	0	0	0	0	0	0	0	0	0	0	0	26.7	137
10:00	25	0	2	0	7	32	49	36	8	2	1	0	0	0	0	0	0	0	0	0	0	28.3	137
11:00	25	1	4	5	6	37	70	48	5	2	0	0	0	0	0	0	0	0	0	0	0	27.6	178
12:00	25	1	6	3	15	56	97	63	12	2	0	0	0	0	0	0	0	0	0	0	0	27.4	255
13:00	25	0	6	2	12	65	93	60	17	2	0	0	0	0	0	0	0	0	0	0	0	27.7	257
14:00	25	1	4	4	17	83	146	75	14	1	1	0	0	0	0	0	0	0	0	0	0	27.4	346
15:00	25	0	2	4	18	111	185	117	36	2	0	0	0	0	0	0	0	0	0	0	0	28.3	475
16:00	25	0	7	3	26	172	341	177	33	0	1	0	0	0	0	0	0	0	0	0	0	27.7	760
17:00	25	1	3	9	31	175	315	196	35	4	1	0	0	0	0	0	0	0	0	0	0	27.7	770
18:00	25	0	12	4	17	94	224	132	33	2	0	0	0	0	0	0	0	0	0	0	0	27.7	518
19:00	25	1	10	5	10	61	144	69	14	2	0	0	0	0	0	0	0	0	0	0	0	27.4	316
20:00	25	1	3	4	16	51	66	20	8	1	0	0	0	0	0	0	0	0	0	0	0	25.4	170
21:00	25	0	4	7	17	38	45	21	1	0	0	0	0	0	0	0	0	0	0	0	0	24.9	133
22:00	25	0	2	4	14	23	24	4	1	1	1	0	0	0	0	0	0	0	0	0	0	24.3	74
23:00	25	0	2	1	4	18	10	6	2	1	0	0	0	0	0	0	0	0	0	0	0	26.0	44
Total #		12	81	65	256	1210	2098	1151	248	28	6	0	0	1	0	0	0	0	0	0	0	26.9	5156

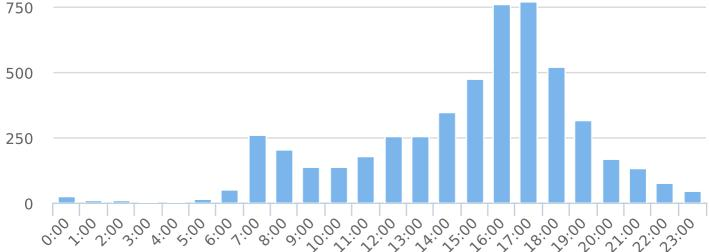


Generated by Chris Irwin from City of Dunwoody on Sep 3, 2019 at 9:37:37 AM

Time View: By Hour (Total Volumes) Speed Bins: Size 5, Range 1 to 100 Site: Stonington Rd/Stonington Cir, WB

Time of Day: 0:00 to 23:59 Dates: 8/27/2019 to 9/2/2019







SOLUTIONS

Generated by Chris Irwin from City of Dunwoody on Sep 3, 2019 at 9:43:23 AM



Time View: By Week (Total Volumes) Speed Bins: Size 5, Range 1 to 100 Site: Stonington Rd/Stonington Cir, WB

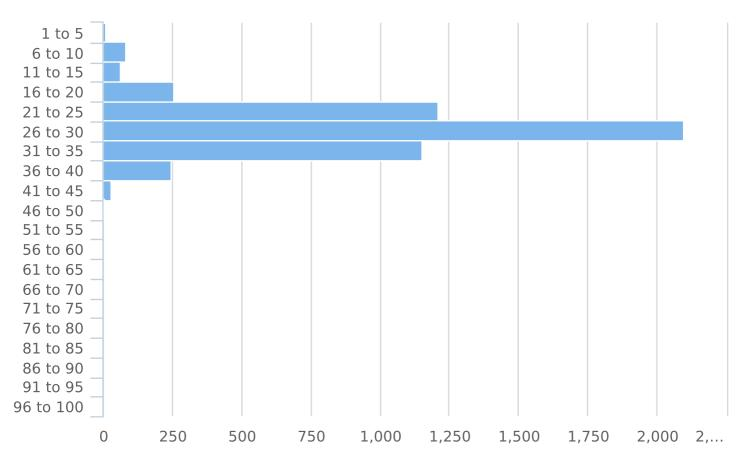
Week	Spd Lim	1 to 5	6 to 10	11 to 15	16 to 20	21 to 25	26 to 30	31 to 35	36 to 40	41 to 45	46 to 50	51 to 55	56 to 60	61 to 65	66 to 70	71 to 75	76 to 80	81 to 85	86 to 90	91 to 95	96 to 100	Avg Spd	Total #
8/25/2019	25	9	59	46	204	1006	1792	995	218	27	6	0	0	1	0	0	0	0	0	0	0	27.7	4363
9/1/2019	25	3	22	19	52	204	306	156	30	1	0	0	0	0	0	0	0	0	0	0	0	25.5	793
Total #		12	81	65	256	1210	2098	1151	248	28	6	0	0	1	0	0	0	0	0	0	0	26.6	5156



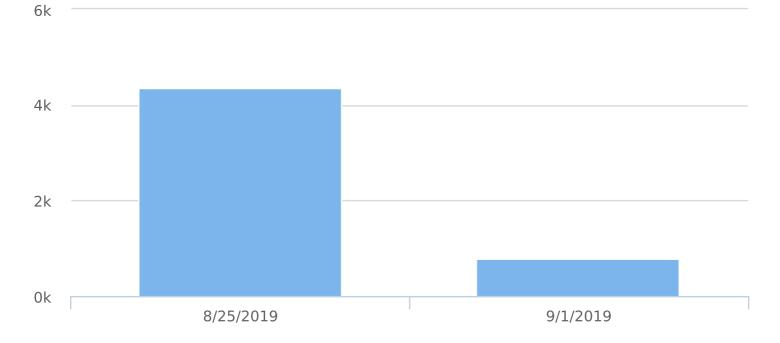
Generated by Chris Irwin from City of Dunwoody on Sep 3, 2019 at 9:43:23 AM

Time View: By Week (Total Volumes) Speed Bins: Size 5, Range 1 to 100 Site: Stonington Rd/Stonington Cir, WB

Time of Day: 0:00 to 23:59 Dates: 8/27/2019 to 9/2/2019



Total Volume by Week





Generated by Chris Irwin from City of Dunwoody on Sep 3, 2019 at 9:45:5 AM



Time View: By Date (Total Volumes) Speed Bins: Size 5, Range 1 to 100 Site: Stonington Rd/Stonington Cir, WB

Date	Spd Lim	1 to 5	6 to 10	11 to 15	16 to 20	21 to 25	26 to 30	31 to 35	36 to 40	41 to 45	46 to 50	51 to 55	56 to 60	61 to 65	66 to 70	71 to 75	76 to 80	81 to 85	86 to 90	91 to 95	96 to 100	Avg Spd	Total #
8/27/2019	25	2	13	4	37	222	437	238	47	3	0	0	0	1	0	0	0	0	0	0	0	28.2	1004
8/28/2019	25	3	6	13	40	211	380	216	51	11	3	0	0	0	0	0	0	0	0	0	0	28.1	934
8/29/2019	25	3	18	9	46	270	472	225	45	5	0	0	0	0	0	0	0	0	0	0	0	26.4	1093
8/30/2019	25	0	10	13	53	195	334	201	54	5	3	0	0	0	0	0	0	0	0	0	0	28.6	868
8/31/2019	25	1	12	7	28	108	169	115	21	3	0	0	0	0	0	0	0	0	0	0	0	26.9	464
9/1/2019	25	2	11	13	31	88	136	84	19	1	0	0	0	0	0	0	0	0	0	0	0	25.5	385
9/2/2019	25	1	11	6	21	116	170	72	11	0	0	0	0	0	0	0	0	0	0	0	0	25.6	408
Total #		12	81	65	256	1210	2098	1151	248	28	6	0	0	1	0	0	0	0	0	0	0	27.0	5156



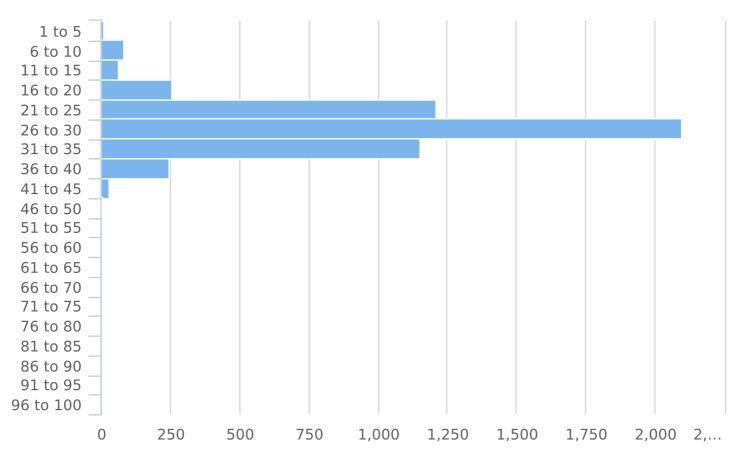
Generated by Chris Irwin from City of Dunwoody on Sep 3, 2019 at 9:45:5 AM



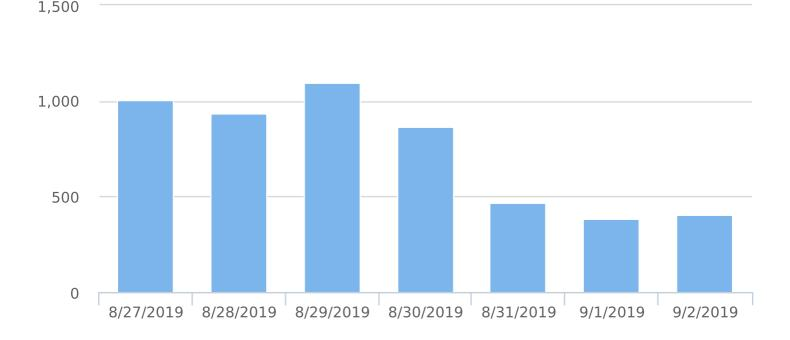
Time View: By Date (Total Volumes) Speed Bins: Size 5, Range 1 to 100 Site: Stonington Rd/Stonington Cir, WB

Time of Day: 0:00 to 23:59 Dates: 8/27/2019 to 9/2/2019

Total Vehicles by Speed Bin



Total Volume by Date





Generated by Chris Irwin from City of Dunwoody on Sep 3, 2019 at 9:38:47 AM



Time View: By Day of Week (Avg Volumes) Speed Bins: Size 5, Range 1 to 100 Site: Stonington Rd/Stonington Cir, WB

Day of Week	Spd Lim	1 to 5	6 to 10	11 to 15	16 to 20	21 to 25	26 to 30	31 to 35	36 to 40	41 to 45	46 to 50	51 to 55	56 to 60	61 to 65	66 to 70	71 to 75	76 to 80	81 to 85	86 to 90	91 to 95	96 to 100	Avg Spd	Avg #
Sun	25	2	11	13	31	88	136	84	19	1	0	0	0	0	0	0	0	0	0	0	0	25.5	385
Mon	25	1	11	6	21	116	170	72	11	0	0	0	0	0	0	0	0	0	0	0	0	25.6	408
Tue	25	2	13	4	37	222	437	238	47	3	0	0	0	1	0	0	0	0	0	0	0	28.2	1004
Wed	25	3	6	13	40	211	380	216	51	11	3	0	0	0	0	0	0	0	0	0	0	28.1	934
Thu	25	3	18	9	46	270	472	225	45	5	0	0	0	0	0	0	0	0	0	0	0	26.4	1093
Fri	25	0	10	13	53	195	334	201	54	5	3	0	0	0	0	0	0	0	0	0	0	28.6	868
Sat	25	1	12	7	28	108	169	115	21	3	0	0	0	0	0	0	0	0	0	0	0	26.9	464
Avg #		2	12	9	37	173	300	164	35	4	1	0	0	0	0	0	0	0	0	0	0	27.0	737



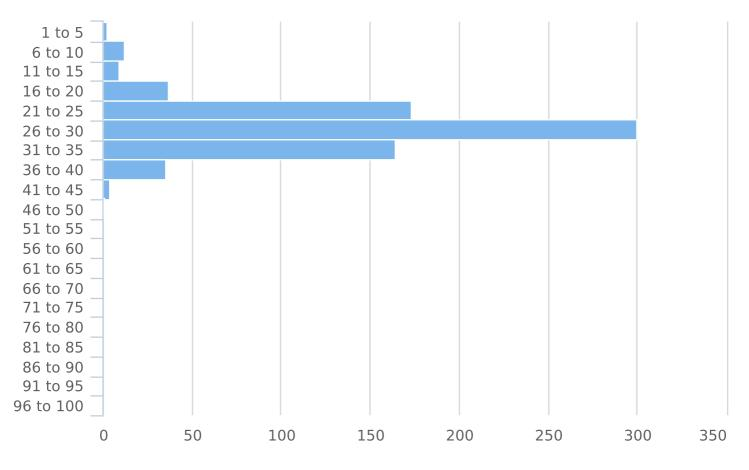
Generated by Chris Irwin from City of Dunwoody on Sep 3, 2019 at 9:38:47 AM



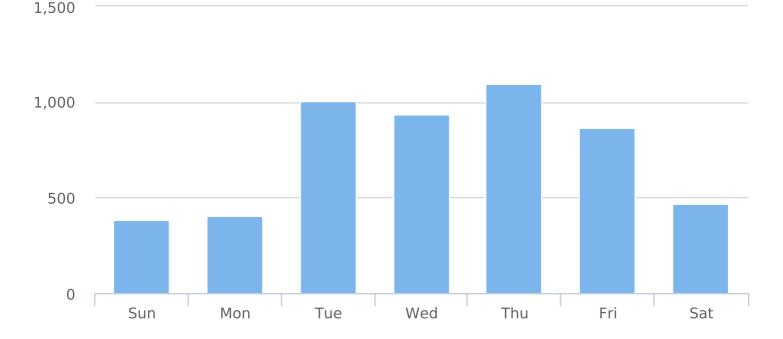
Time View: By Day of Week (Avg Volumes) Speed Bins: Size 5, Range 1 to 100 Site: Stonington Rd/Stonington Cir, WB

Time of Day: 0:00 to 23:59 Dates: 8/27/2019 to 9/2/2019

Average Vehicles by Speed Bin



Average Volume by Day of Week





Generated by Chris Irwin from City of Dunwoody on Sep 3, 2019 at 9:36:25 AM



Time View: By Hour (Avg Volumes) Speed Bins: Size 5, Range 1 to 100 Site: Stonington Rd/Stonington Cir, WB

Hour	Spd Lim	1 to 5	6 to 10	11 to 15	16 to 20	21 to 25	26 to 30	31 to 35	36 to 40	41 to 45	46 to 50	51 to 55	56 to 60	61 to 65	66 to 70	71 to 75	76 to 80	81 to 85	86 to 90	91 to 95	96 to 100	Avg Spd	Avg #
0:00	25	0	0	0	0	1	2	1	0	0	0	0	0	0	0	0	0	0	0	0	0	28.5	4
1:00	25	0	0	0	0	0	1	1	0	0	0	0	0	0	0	0	0	0	0	0	0	30.2	2
2:00	25	0	0	0	0	1	0	0	0	0	0	0	0	0	0	0	0	0	0	0	0	25.7	3
3:00	25	0	0	0	1	1	0	0	0	0	0	0	0	0	0	0	0	0	0	0	0	22.7	2
4:00	25	0	0	0	0	1	1	0	0	0	0	0	0	0	0	0	0	0	0	0	0	26.3	2
5:00	25	0	0	0	0	0	1	0	0	0	0	0	0	0	0	0	0	0	0	0	0	27.4	2
6:00	25	0	0	0	0	2	4	1	0	0	0	0	0	0	0	0	0	0	0	0	0	26.9	7
7:00	25	0	1	0	3	10	15	6	1	0	0	0	0	0	0	0	0	0	0	0	0	26.9	37
8:00	25	0	0	0	2	8	12	6	1	0	0	0	0	0	0	0	0	0	0	0	0	26.7	29
9:00	25	0	0	1	1	5	7	4	1	0	0	0	0	0	0	0	0	0	0	0	0	26.7	20
10:00	25	0	0	0	1	5	7	5	1	0	0	0	0	0	0	0	0	0	0	0	0	28.3	20
11:00	25	0	1	1	1	5	10	7	1	0	0	0	0	0	0	0	0	0	0	0	0	27.6	25
12:00	25	0	1	0	2	8	14	9	2	0	0	0	0	0	0	0	0	0	0	0	0	27.4	36
13:00	25	0	1	0	2	9	13	9	2	0	0	0	0	0	0	0	0	0	0	0	0	27.7	37
14:00	25	0	1	1	2	12	21	11	2	0	0	0	0	0	0	0	0	0	0	0	0	27.4	49
15:00	25	0	0	1	3	16	26	17	5	0	0	0	0	0	0	0	0	0	0	0	0	28.3	68
16:00	25	0	1	0	4	25	49	25	5	0	0	0	0	0	0	0	0	0	0	0	0	27.7	109
17:00	25	0	0	1	4	25	45	28	5	1	0	0	0	0	0	0	0	0	0	0	0	27.7	110
18:00	25	0	2	1	2	13	32	19	5	0	0	0	0	0	0	0	0	0	0	0	0	27.7	74
19:00	25	0	1	1	1	9	21	10	2	0	0	0	0	0	0	0	0	0	0	0	0	27.4	45
20:00	25	0	0	1	2	7	9	3	1	0	0	0	0	0	0	0	0	0	0	0	0	25.4	24
21:00	25	0	1	1	2	5	6	3	0	0	0	0	0	0	0	0	0	0	0	0	0	24.9	19
22:00	25	0	0	1	2	3	3	1	0	0	0	0	0	0	0	0	0	0	0	0	0	24.3	11
23:00	25	0	0	0	1	3	2	1	0	0	0	0	0	0	0	0	0	0	0	0	0	26.0	7
Avg #		0	0	0	2	7	13	7	1	0	0	0	0	0	0	0	0	0	0	0	0	26.9	31

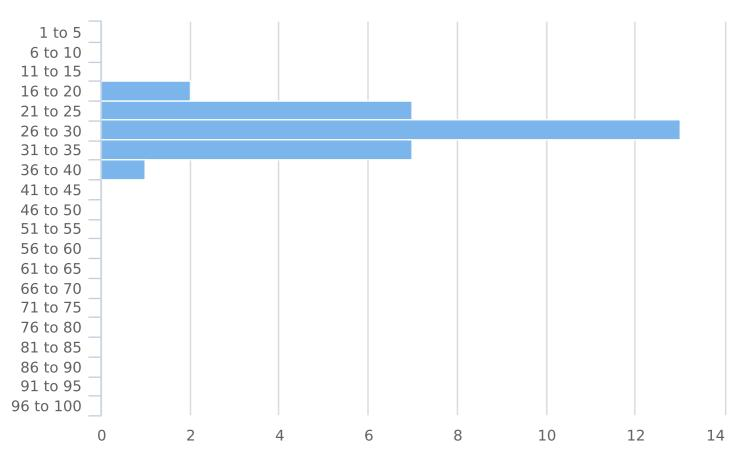


Generated by Chris Irwin from City of Dunwoody on Sep 3, 2019 at 9:36:25 AM

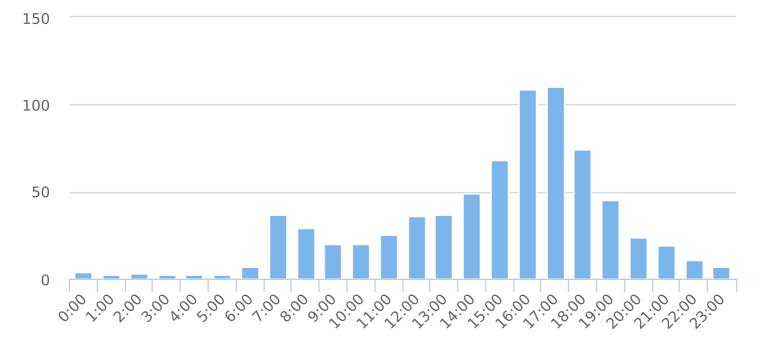
Time View: By Hour (Avg Volumes) Speed Bins: Size 5, Range 1 to 100 Site: Stonington Rd/Stonington Cir, WB

Time of Day: 0:00 to 23:59 Dates: 8/27/2019 to 9/2/2019

Average Vehicles by Speed Bin



Average Volume by Hour







Generated by Chris Irwin from City of Dunwoody on Sep 3, 2019 at 9:48:53 AM

Time View: By Date (Total Volumes) Speed Bins: Size 5, Range 1 to 100 Site: Stonington Rd/Stonington Cir, WB

Date	00: 00	01: 00	02: 00	03: 00	04: 00	05: 00	06: 00	07: 00	08: 00	09: 00	10: 00	11: 00	12: 00	13: 00	14: 00	15: 00	16: 00	17: 00	18: 00	19: 00	20: 00	21: 00	22: 00	23: 00	Total
8/27/20 19	3	0	0	0	3	3	13	57	41	18	13	23	37	24	63	77	181	192	118	75	32	21	7	3	1004
8/28/20 19	2	1	0	0	1	2	13	55	41	14	16	26	29	42	56	81	163	157	100	67	34	25	6	3	934
8/29/20 19	0	1	0	0	1	4	5	70	38	24	19	21	31	34	55	87	193	243	148	61	30	15	9	4	1093
8/30/20 19	2	1	1	2	0	2	13	55	41	26	19	14	40	57	70	116	144	87	63	36	23	26	18	12	868
8/31/20 19	11	3	0	0	2	1	3	11	25	24	26	29	35	27	45	47	25	24	33	22	18	21	19	13	464
9/1/201 9	1	3	4	2	0	1	4	6	8	13	17	34	42	29	28	27	30	29	32	24	13	15	14	9	385
9/2/201 9	4	3	3	1	0	1	1	7	10	18	27	31	41	44	29	40	24	38	24	31	20	10	1	0	408
Total #	23	12	8	5	7	14	52	261	204	137	137	178	255	257	346	475	760	770	518	316	170	133	74	44	5156



Time View: By Date (Total Volumes) Speed Bins: Size 5, Range 1 to 100

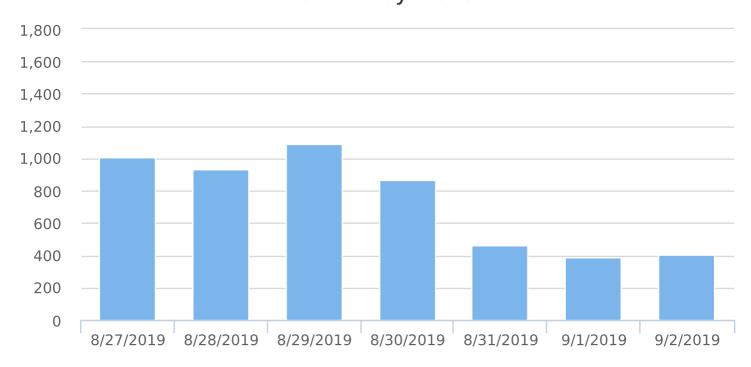
Site: Stonington Rd/Stonington Cir, WB

Generated by Chris Irwin from City of Dunwoody on Sep 3, 2019 at 9:48:53 AM

Volume by Date

Time of Day: 0:00 to 23:59

Dates: 8/27/2019 to 9/2/2019





SOLUTIONS

Generated by Chris Irwin from City of Dunwoody on Sep 3, 2019 at 9:43:23 AM



Time View: By Week (Total Volumes) Speed Bins: Size 5, Range 1 to 100 Site: Stonington Rd/Stonington Cir, WB

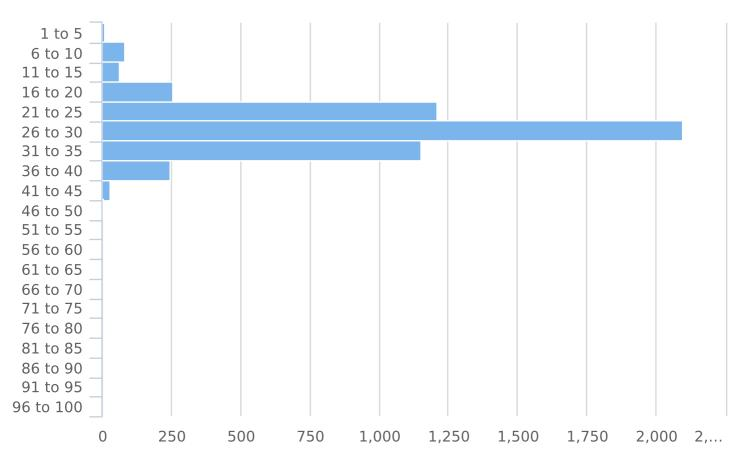
Week	Spd Lim	1 to 5	6 to 10	11 to 15	16 to 20	21 to 25	26 to 30	31 to 35	36 to 40	41 to 45	46 to 50	51 to 55	56 to 60	61 to 65	66 to 70	71 to 75	76 to 80	81 to 85	86 to 90	91 to 95	96 to 100	Avg Spd	Total #
8/25/2019	25	9	59	46	204	1006	1792	995	218	27	6	0	0	1	0	0	0	0	0	0	0	27.7	4363
9/1/2019	25	3	22	19	52	204	306	156	30	1	0	0	0	0	0	0	0	0	0	0	0	25.5	793
Total #		12	81	65	256	1210	2098	1151	248	28	6	0	0	1	0	0	0	0	0	0	0	26.6	5156



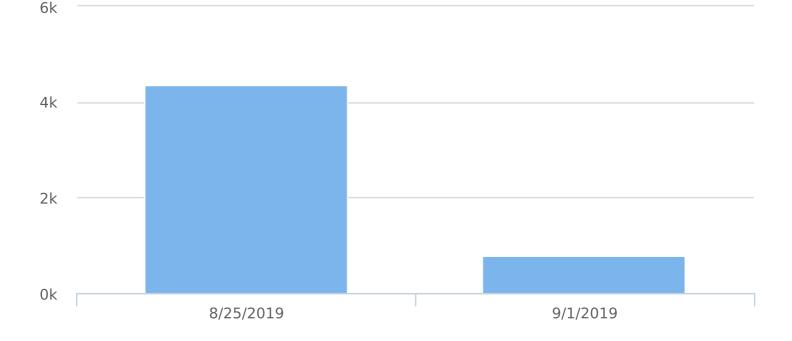
Generated by Chris Irwin from City of Dunwoody on Sep 3, 2019 at 9:43:23 AM

Time View: By Week (Total Volumes) Speed Bins: Size 5, Range 1 to 100 Site: Stonington Rd/Stonington Cir, WB

Time of Day: 0:00 to 23:59 Dates: 8/27/2019 to 9/2/2019



Total Volume by Week





SOLUTIONS

Generated by Chris Irwin from City of Dunwoody on Sep 3, 2019 at 9:49:42 AM



Time View: By Week (Total Volumes) Speed Bins: Size 5, Range 1 to 100 Site: Stonington Rd/Stonington Cir, WB

Week	00: 00	01: 00	02: 00	03: 00	04: 00	05: 00	06: 00	07: 00	08: 00	09: 00	10: 00	11: 00	12: 00	13: 00		15: 00	16: 00	17: 00	18: 00	19: 00	20: 00	21: 00	22: 00		Total
8/25/20 19	18	6	1	2	7	12	47	248	186	106	93	113	172	184	289	408	706	703	462	261	137	108	59	35	4363
9/1/201 9	5	6	7	3	0	2	5	13	18	31	44	65	83	73	57	67	54	67	56	55	33	25	15	9	793
Total #	23	12	8	5	7	14	52	261	204	137	137	178	255	257	346	475	760	770	518	316	170	133	74	44	5156



Time View: By Week (Total Volumes) Speed Bins: Size 5, Range 1 to 100

Site: Stonington Rd/Stonington Cir, WB

Generated by Chris Irwin from City of Dunwoody on Sep 3, 2019 at 9:49:42 AM

Volume by Week

Time of Day: 0:00 to 23:59

Dates: 8/27/2019 to 9/2/2019

