### **Speed Summary Report**



Generated by Chris Irwin from City of Dunwoody on Apr 18, 2019 at 7:37:5 AM



Time of Day: 0:00 to 23:59 Dates: 4/11/2019 to 4/17/2019

# **Overall Summary**

Total Days of Data: 7 Speed Limit: 25 Average Speed: 23.94 50th Percentile Speed: 24.28 85th Percentile Speed: 27.73 Pace Speed Range: 20.0-30.0 Site: Lakeside Drive/Popular Lake TRL, EB

Minimum Speed: 5.0 Maximum Speed: 46.0 Display Status: Speed Display Average Volume per Day: 334.3 Total Volume: 2340.0



Generated by Chris Irwin from City of Dunwoody on Apr 18, 2019 at 7:46:34 AM



Time View: By Hour (Avg Volumes) Speed Bins: Size 5, Range 1 to 100 Site: Lakeside Drive/Popular Lake TRL, EB

	Dates. 4/11/2019 t0 4/17/2019																						
Hour	Spd Lim	1 to 5	6 to 10	11 to 15	16 to 20	21 to 25	26 to 30	31 to 35	36 to 40	41 to 45	46 to 50	51 to 55	56 to 60	61 to 65	66 to 70	71 to 75	76 to 80	81 to 85	86 to 90	91 to 95	96 to 100	Avg Spd	Avg #
0:00	25	0	0	0	0	0	1	0	0	0	0	0	0	0	0	0	0	0	0	0	0	27.3	2
1:00	25	0	0	0	0	0	2	0	0	0	0	0	0	0	0	0	0	0	0	0	0	28.5	2
2:00	25	0	0	0	0	0	0	1	0	0	0	0	0	0	0	0	0	0	0	0	0	32.0	1
3:00	25	0	0	0	0	0	0	0	0	0	0	0	0	0	0	0	0	0	0	0	0	0.0	0
4:00	25	0	0	0	0	0	1	0	0	0	0	0	0	0	0	0	0	0	0	0	0	29.0	2
5:00	25	0	1	0	0	3	2	0	0	0	0	0	0	0	0	0	0	0	0	0	0	23.2	6
6:00	25	0	0	1	1	3	3	0	0	0	0	0	0	0	0	0	0	0	0	0	0	24.1	7
7:00	25	0	1	1	2	12	10	2	0	0	0	0	0	0	0	0	0	0	0	0	0	23.9	28
8:00	25	0	2	2	3	9	7	2	0	0	0	0	0	0	0	0	0	0	0	0	0	22.7	25
9:00	25	0	1	2	4	8	9	2	0	0	0	0	0	0	0	0	0	0	0	0	0	23.9	26
10:00	25	0	1	1	3	7	7	2	0	0	0	0	0	0	0	0	0	0	0	0	0	24.0	21
11:00	25	0	1	1	3	6	7	1	0	0	0	0	0	0	0	0	0	0	0	0	0	23.7	20
12:00	25	0	2	2	3	11	8	1	0	0	0	0	0	0	0	0	0	0	0	0	0	22.9	28
13:00	25	0	1	2	4	9	5	2	0	0	0	0	0	0	0	0	0	0	0	0	0	22.6	23
14:00	25	0	2	1	3	7	6	2	0	0	0	0	0	0	0	0	0	0	0	0	0	22.7	21
15:00	25	0	2	1	3	7	5	1	0	0	0	0	0	0	0	0	0	0	0	0	0	22.4	20
16:00	25	0	1	2	2	9	7	1	0	0	0	0	0	0	0	0	0	0	0	0	0	23.0	22
17:00	25	0	1	1	4	9	7	1	0	0	0	0	0	0	0	0	0	0	0	0	0	22.9	24
18:00	25	0	1	1	1	8	6	1	0	0	0	0	0	0	0	0	0	0	0	0	0	23.6	19
19:00	25	0	2	1	2	4	5	1	0	0	0	0	0	0	0	0	0	0	0	0	0	21.0	16
20:00	25	0	1	1	2	3	3	0	0	0	0	0	0	0	0	0	0	0	0	0	0	21.0	10
21:00	25	0	0	0	0	2	3	0	0	0	0	0	0	0	0	0	0	0	0	0	0	23.9	6
22:00	25	0	0	0	1	2	1	0	0	0	0	0	0	0	0	0	0	0	0	0	0	22.4	4
23:00	25	3	4	1	0	1	1	0	0	0	0	0	0	0	0	0	0	0	0	0	0	20.0	11
Avg #		0	1	1	2	5	4	1	0	0	0	0	0	0	0	0	0	0	0	0	0	22.9	14



EΒ

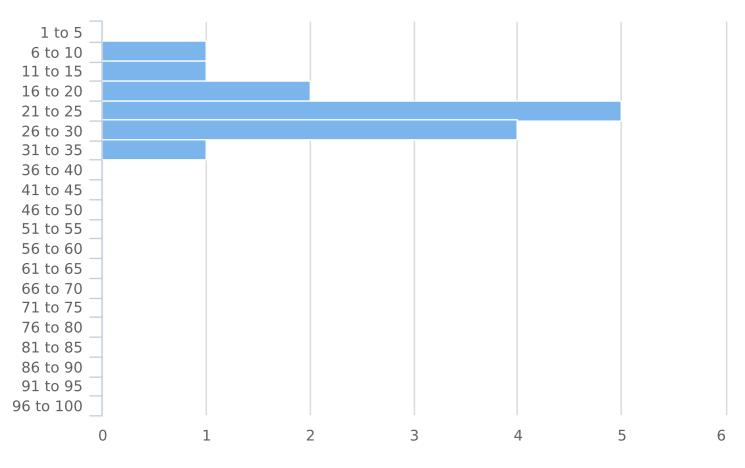
Generated by Chris Irwin from City of Dunwoody on Apr 18, 2019 at 7:46:34 AM



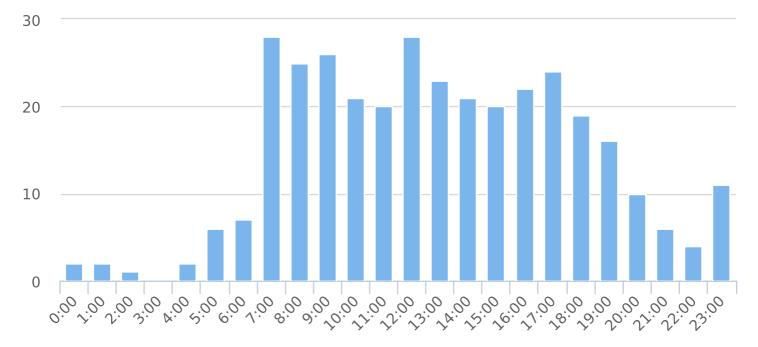
Time View: By Hour (Avg Volumes) Speed Bins: Size 5, Range 1 to 100 Site: Lakeside Drive/Popular Lake TRL,

Time of Day: 0:00 to 23:59 Dates: 4/11/2019 to 4/17/2019

### Average Vehicles by Speed Bin



### Average Volume by Hour





Generated by Chris Irwin from City of Dunwoody on Apr 18, 2019 at 7:56:6 AM



Time View: By Date (Total Volumes) Speed Bins: Size 5, Range 1 to 100 Site: Lakeside Drive/Popular Lake TRL, EB

Date	Spd Lim	1 to 5	6 to 10	11 to 15	16 to 20	21 to 25	26 to 30	31 to 35	36 to 40	41 to 45	46 to 50	51 to 55	56 to 60	61 to 65	66 to 70	71 to 75	76 to 80	81 to 85	86 to 90	91 to 95	96 to 100	Avg Spd	Total #
4/11/2019	25	1	24	20	43	135	121	28	3	0	1	0	0	0	0	0	0	0	0	0	0	23.5	376
4/12/2019	25	3	15	17	54	116	107	29	3	1	0	0	0	0	0	0	0	0	0	0	0	23.8	345
4/13/2019	25	4	17	19	36	106	101	12	2	0	0	0	0	0	0	0	0	0	0	0	0	23.2	297
4/14/2019	25	14	31	21	23	89	71	12	2	0	0	0	0	0	0	0	0	0	0	0	0	23.3	263
4/15/2019	25	4	25	15	44	126	99	18	2	0	0	0	0	0	0	0	0	0	0	0	0	23.1	333
4/16/2019	25	3	26	19	50	140	117	20	1	0	0	0	0	0	0	0	0	0	0	0	0	23.3	376
4/17/2019	25	2	28	27	38	128	107	19	1	0	0	0	0	0	0	0	0	0	0	0	0	22.7	350
Total #		31	166	138	288	840	723	138	14	1	1	0	0	0	0	0	0	0	0	0	0	23.3	2340

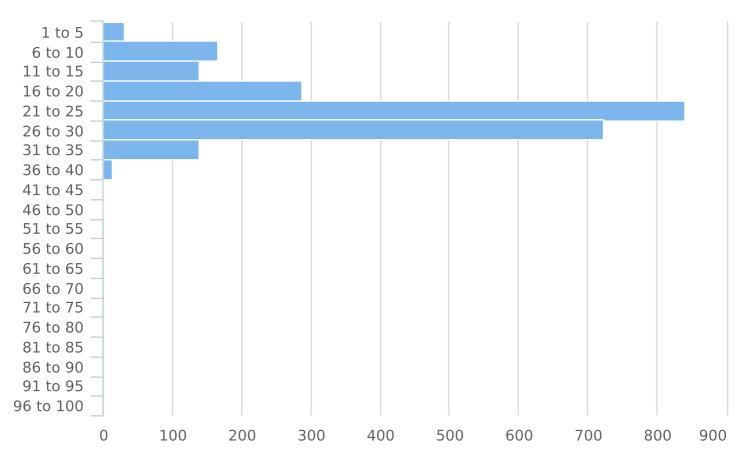


Generated by Chris Irwin from City of Dunwoody on Apr 18, 2019 at 7:56:6 AM

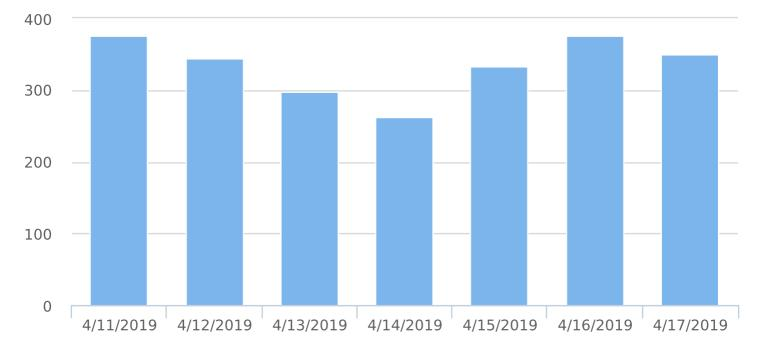
Time View: By Date (Total Volumes) Speed Bins: Size 5, Range 1 to 100 Site: Lakeside Drive/Popular Lake TRL, EB

Time of Day: 0:00 to 23:59 Dates: 4/11/2019 to 4/17/2019

### Total Vehicles by Speed Bin



### Total Volume by Date





Generated by Chris Irwin from City of Dunwoody on Apr 18, 2019 at 7:54:8 AM



Time View: By Day of Week (Avg Volumes) Speed Bins: Size 5, Range 1 to 100 Site: Lakeside Drive/Popular Lake TRL, EB

Day of Week	Spd Lim	1 to 5	6 to 10	11 to 15	16 to 20	21 to 25	26 to 30	31 to 35	36 to 40	41 to 45	46 to 50	51 to 55	56 to 60	61 to 65	66 to 70	71 to 75	76 to 80	81 to 85	86 to 90	91 to 95	96 to 100	Avg Spd	Avg #
Sun	25	14	31	21	23	89	71	12	2	0	0	0	0	0	0	0	0	0	0	0	0	23.3	263
Mon	25	4	25	15	44	126	99	18	2	0	0	0	0	0	0	0	0	0	0	0	0	23.1	333
Tue	25	3	26	19	50	140	117	20	1	0	0	0	0	0	0	0	0	0	0	0	0	23.3	376
Wed	25	2	28	27	38	128	107	19	1	0	0	0	0	0	0	0	0	0	0	0	0	22.7	350
Thu	25	1	24	20	43	135	121	28	3	0	1	0	0	0	0	0	0	0	0	0	0	23.5	376
Fri	25	3	15	17	54	116	107	29	3	1	0	0	0	0	0	0	0	0	0	0	0	23.8	345
Sat	25	4	17	19	36	106	101	12	2	0	0	0	0	0	0	0	0	0	0	0	0	23.2	297
Avg #		4	24	20	41	120	103	20	2	0	0	0	0	0	0	0	0	0	0	0	0	23.3	334



EΒ

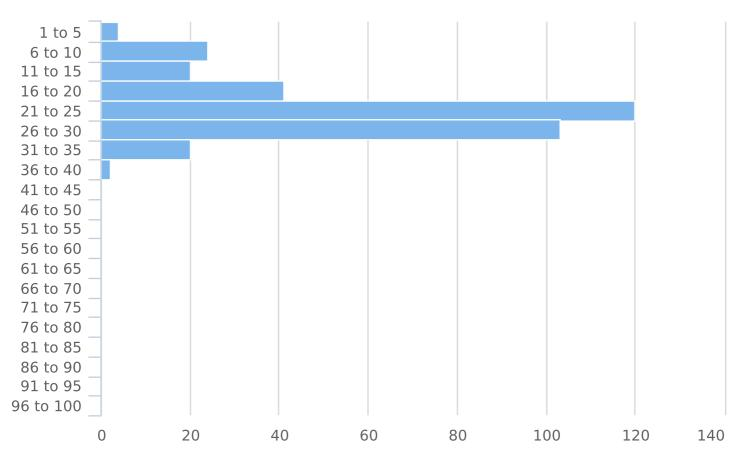
Generated by Chris Irwin from City of Dunwoody on Apr 18, 2019 at 7:54:8 AM



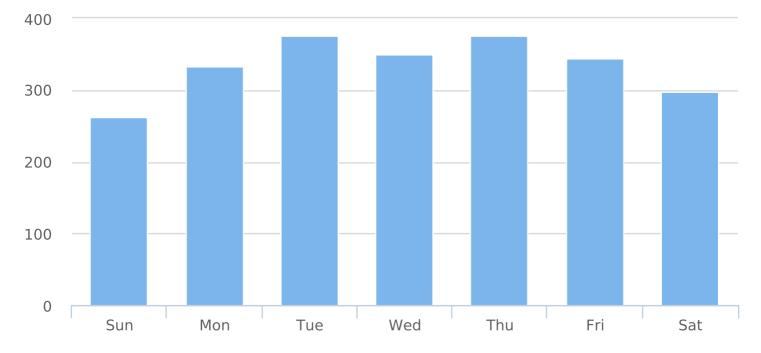
Time View: By Day of Week (Avg Volumes) Speed Bins: Size 5, Range 1 to 100 Site: Lakeside Drive/Popular Lake TRL,

Time of Day: 0:00 to 23:59 Dates: 4/11/2019 to 4/17/2019

### Average Vehicles by Speed Bin



### Average Volume by Day of Week





Generated by Chris Irwin from City of Dunwoody on Apr 18, 2019 at 7:52:1 AM



Time View: By Hour (Total Volumes) Speed Bins: Size 5, Range 1 to 100 Site: Lakeside Drive/Popular Lake TRL, EB

	Dates. 4/11/2019 to 4/17/2019																						
Hour	Spd Lim	1 to 5	6 to 10	11 to 15	16 to 20	21 to 25	26 to 30	31 to 35	36 to 40	41 to 45	46 to 50	51 to 55	56 to 60	61 to 65	66 to 70	71 to 75	76 to 80	81 to 85	86 to 90	91 to 95	96 to 100	Avg Spd	Total #
0:00	25	0	0	0	0	1	4	0	0	0	0	0	0	0	0	0	0	0	0	0	0	27.3	5
1:00	25	0	0	0	0	0	3	0	0	0	0	0	0	0	0	0	0	0	0	0	0	28.5	3
2:00	25	0	0	0	0	0	0	1	0	0	0	0	0	0	0	0	0	0	0	0	0	32.0	1
3:00	25	0	0	0	0	0	0	0	0	0	0	0	0	0	0	0	0	0	0	0	0	0.0	0
4:00	25	0	0	0	0	1	4	1	0	0	0	0	0	0	0	0	0	0	0	0	0	29.0	6
5:00	25	0	3	2	1	17	12	1	1	0	0	0	0	0	0	0	0	0	0	0	0	23.2	37
6:00	25	0	1	4	7	18	18	2	0	0	0	0	0	0	0	0	0	0	0	0	0	24.1	50
7:00	25	1	10	7	11	82	68	14	0	0	0	0	0	0	0	0	0	0	0	0	0	23.9	193
8:00	25	2	11	11	24	63	51	11	0	1	0	0	0	0	0	0	0	0	0	0	0	22.7	174
9:00	25	0	5	11	28	58	64	12	1	0	0	0	0	0	0	0	0	0	0	0	0	23.9	179
10:00	25	1	6	8	19	51	48	15	1	0	0	0	0	0	0	0	0	0	0	0	0	24.0	149
11:00	25	0	8	4	23	44	51	9	1	0	0	0	0	0	0	0	0	0	0	0	0	23.7	140
12:00	25	3	16	11	19	78	57	7	1	0	1	0	0	0	0	0	0	0	0	0	0	22.9	193
13:00	25	2	9	12	27	62	36	11	3	0	0	0	0	0	0	0	0	0	0	0	0	22.6	162
14:00	25	1	14	8	23	46	44	11	1	0	0	0	0	0	0	0	0	0	0	0	0	22.7	148
15:00	25	1	12	6	22	50	38	7	1	0	0	0	0	0	0	0	0	0	0	0	0	22.4	137
16:00	25	1	9	12	13	60	47	10	2	0	0	0	0	0	0	0	0	0	0	0	0	23.0	154
17:00	25	1	8	10	26	64	48	10	0	0	0	0	0	0	0	0	0	0	0	0	0	22.9	167
18:00	25	1	6	7	6	59	44	8	1	0	0	0	0	0	0	0	0	0	0	0	0	23.6	132
19:00	25	2	16	8	17	31	32	4	1	0	0	0	0	0	0	0	0	0	0	0	0	21.0	111
20:00	25	2	7	4	13	21	23	3	0	0	0	0	0	0	0	0	0	0	0	0	0	21.0	73
21:00	25	0	1	3	3	16	18	0	0	0	0	0	0	0	0	0	0	0	0	0	0	23.9	41
22:00	25	0	2	3	6	12	7	0	0	0	0	0	0	0	0	0	0	0	0	0	0	22.4	30
23:00	25	13	22	7	0	6	6	1	0	0	0	0	0	0	0	0	0	0	0	0	0	20.0	55
Total #		31	166	138	288	840	723	138	14	1	1	0	0	0	0	0	0	0	0	0	0	22.9	2340



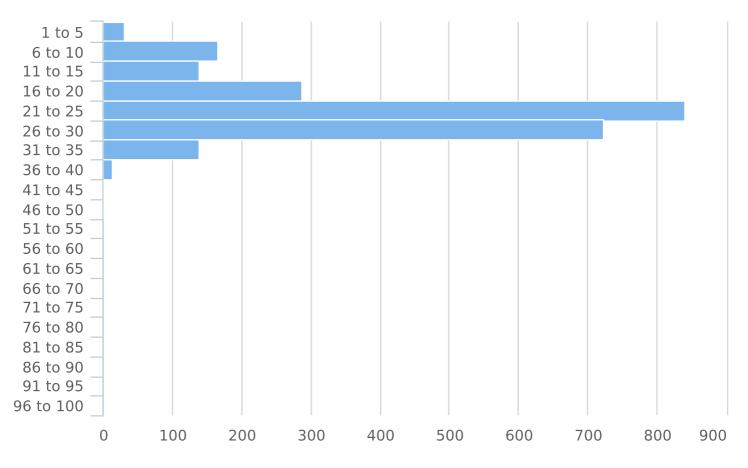
Generated by Chris Irwin from City of Dunwoody on Apr 18, 2019 at 7:52:1 AM

Time View: By Hour (Total Volumes) Speed Bins: Size 5, Range 1 to 100 Site: Lakeside Drive/Popular Lake TRL,

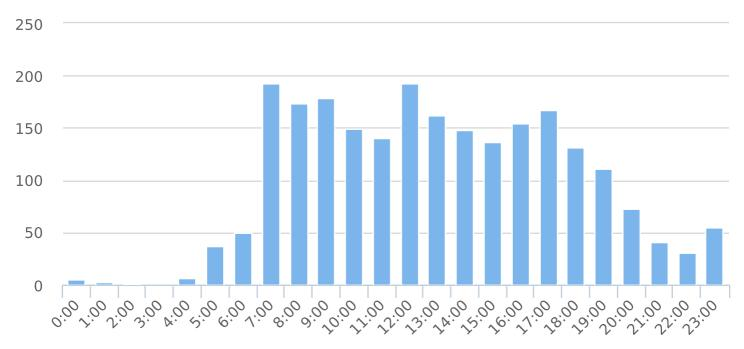
EΒ

Time of Day: 0:00 to 23:59 Dates: 4/11/2019 to 4/17/2019

### Total Vehicles by Speed Bin



### Total Volume by Hour





Generated by Chris Irwin from City of Dunwoody on Apr 18, 2019 at 7:57:59 AM



Time View: By Week (Total Volumes) Speed Bins: Size 5, Range 1 to 100 Site: Lakeside Drive/Popular Lake TRL,

EΒ

Week	Spd Lim	1 to 5	6 to 10	11 to 15	16 to 20	21 to 25	26 to 30	31 to 35	36 to 40	41 to 45	46 to 50	51 to 55	56 to 60	61 to 65	66 to 70	71 to 75	76 to 80	81 to 85	86 to 90	91 to 95	96 to 100	Avg Spd	Total #
4/7/2019	25	8	56	56	133	357	329	69	8	1	1	0	0	0	0	0	0	0	0	0	0	23.5	1018
4/14/2019	25	23	110	82	155	483	394	69	6	0	0	0	0	0	0	0	0	0	0	0	0	23.1	1322
Total #		31	166	138	288	840	723	138	14	1	1	0	0	0	0	0	0	0	0	0	0	23.3	2340

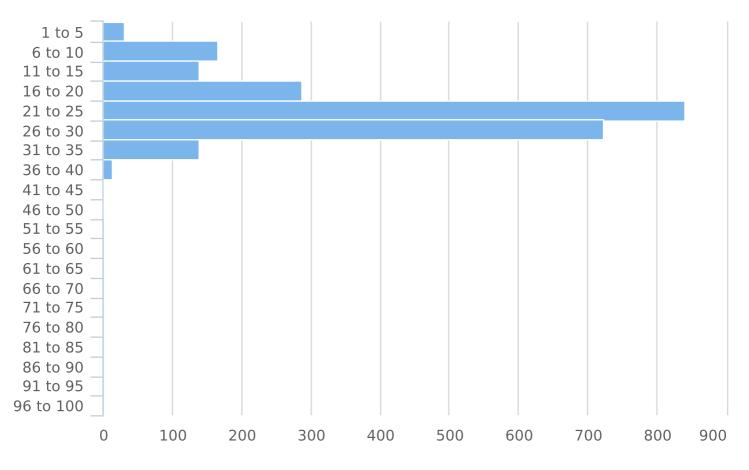


Generated by Chris Irwin from City of Dunwoody on Apr 18, 2019 at 7:57:59 AM

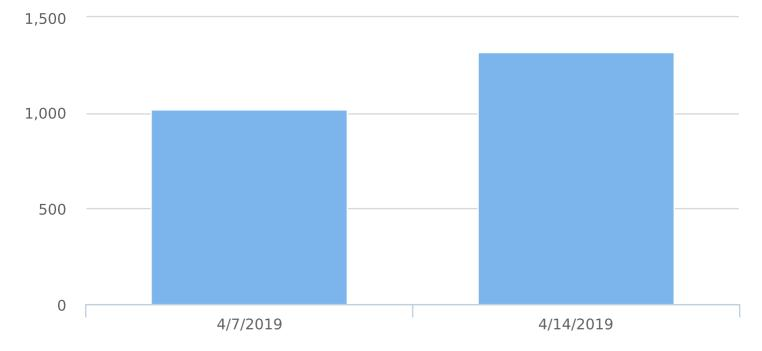
Time View: By Week (Total Volumes) Speed Bins: Size 5, Range 1 to 100 Site: Lakeside Drive/Popular Lake TRL, EB

Time of Day: 0:00 to 23:59 Dates: 4/11/2019 to 4/17/2019

### Total Vehicles by Speed Bin



### Total Volume by Week





EΒ



Generated by Chris Irwin from City of Dunwoody on Apr 18, 2019 at 8:0:23 AM



Time View: By Week (Total Volumes) Speed Bins: Size 5, Range 1 to 100 Site: Lakeside Drive/Popular Lake TRL,

Week	00: 00	01: 00	02: 00	03: 00	04: 00	05: 00	06: 00	07: 00	08: 00	09: 00	10: 00	11: 00	12: 00	13: 00	14: 00	15: 00	16: 00	17: 00	18: 00	19: 00	20: 00	21: 00	22: 00	23: 00	Total
4/7/201 9	3	2	0	0	3	20	23	87	67	69	78	73	87	67	66	63	59	59	58	47	34	25	15	13	1018
4/14/20 19	2	1	1	0	3	17	27	106	107	110	71	67	106	95	82	74	95	108	74	64	39	16	15	42	1322
Total #	5	3	1	0	6	37	50	193	174	179	149	140	193	162	148	137	154	167	132	111	73	41	30	55	2340



### **Volume By Time Report**

Generated by Chris Irwin from City of Dunwoody on Apr 18, 2019 at 8:0:23 AM

Time View: By Week (Total Volumes) Speed Bins: Size 5, Range 1 to 100 Site: Lakeside Drive/Popular Lake TRL, EB

Time of Day: 0:00 to 23:59 Dates: 4/11/2019 to 4/17/2019

### Volume by Week

